







Updated: 24/5/23

GEMS Westminster School – Sharjah Parent Handbook

The WSS family are committed to our vision 'Excellence Through Teamwork, Success for all!' Parents, Students & WSS staff are all an integral part of this team, & this Handbook aims to help you & your children settle happily & engage successfully with WSS. Do please feel free to meet/contact us if you have any queries. We are here to help!

Please note that our policies and practices are reviewed regularly, and are therefore subject to change.



The GEMS four Core Values underpin our learning & environment at WSS:



© Contact Us:					
Website: www.gemswestminstersch	Website: www.gemswestminsterschool-sharjah.com				
Facebook https://www.facebook.com	n/gemswestminsterschool	<u>.sharjah</u>			
Role	Name	Contact numb	ber		
Principal	Ms. Valerie Thompson	valerie.t_wss	@gemsedu.com		
Vice Principal (VP)	Mr. Shujahat Munir	Shujahat.m_	wss@gemsedu.com		
(GRE) Government Relations Executive	Ms. Abir	abir.g_wss@	gemsedu.com		
Learning Coach	Dr. Lisa Patterson-Igwe	lisa.p_wss@g	gemsedu.com		
Assistant Principal, Juniors	Ms. Shamail	shamail.i_ws	s@gemsedu.com		
Deputy Head of Juniors	Ms. Raghi	raghi.s_wss@gemsedu.com			
Assistant Principal, Primary	Ms. Sonia	soniamary.f_wss@gemsedu.com			
Deputy Head of Primary	Ms. Emelia	emelia.g_wss@gemsedu.com			
Assistant Principal, Secondary	Mr. Franklin	alfredfrank.j_wss@gemsedu.com			
Assistant Principal	Ms. Sreeja	sreeja.n_wss	@gemsedu.com		
Parents Liaison Executive (PRE)	Ms. Aiysha Khan	aiysha.k_wss	@gemsedu.com		
Manager School Operations	Ms. Sera	alphonsia.s_v	wss@gemsedu.com		
Registrar	Ms. Stephy	stephy.a_wss	@gemsedu.com		
BBT Bus Transport Customer Care	Mr. Thomas Rajan	thomas@bbt	.ae		
Executive (CCE)		055 2378382	800 STSS (7877)		
Uniform Threads	Located near NMC Hospital, Al Nahda area, Dubai. Store open 10am-				
7:30pm. Tel: 8008473237 <u>www.threadsme.com</u>					









	MOE Social Communication Sites (01/11/12)	
Twitter	https://twitter.com//MOEEducationUAE	
Facebook	www.facebook.com/MinistryOfEducationUAE	
YouTube	www.youtube.com/user/moeaevideos?feature=watch	
MOE	www.moe.gov.ae	
Phone	Toll free: 80051115	

Our School Vision & Mission;



WSS Vision & Mission

Updated: 26/5/22

WSS VISION


Excellence Through Teamwork; Success For All



OUR MISSION IS...

	Our Core Mission	What does this mean at WSS?	WSS Actions
T	Tomorrow is built today	WSS Prepares our students & staff for a successful, productive future as global citizens	We prepare students for their future & to reach their potential through the curriculum, assessments, career/higher education guidance, Internship programmes & extra-curricular activities Provide a range of leadership opportunities Promote & develop the Student Council We arrange character-building activities & trips Older students engage in the 'Passport to Success' community service programme to enhance 21st century life skills We provide opportunities to learn independence We have high expectations of uniform & preparedness for learning
E	Environmental awareness & sustainability	We are mindful of our impact on the environment WSS provides opportunities for impactful engagement in environmental initiatives	We promote the 3 R's; Reduce-Reuse & Recycle We put our litter in the bin We avoid wasting resources Commitment to social concerns & charity
A	Achieving Excellence	We are committed to excellence & are ambitious for success We work hard & do the best we can Reflective of our practice to continuously improve	WSS reports regularly on progress & achievement, & sets SMART 'next step', data-driven targets for students, staff & the school We provide attractive, enabling learning environments WSS is committed to high ethical standards We provide opportunities for challenge, STEAM & healthy competition to enable learners to exceed Jarvets.
M	Growth Mindset	We promote positivity & engage in life-long learning. We show resilience & problem-solve 'We can with practice'	We provide opportunities to problem-solve & learn from mistakes We welcome innovation, creativity & critical thinking We celebrate success
W	Wellbeing & Happiness	Safeguarding, Wellbeing, Health & Safety are top priority We help others, show kindness, equality & inclusivity We demonstrate self-discipline	Safeguarding, health & safety are promoted through policies, practices, curriculum & activities We provide opportunities for all to voice feedback & make decisions related to school development, wellbeing concerns or needs We provide internal counseling services where required
0	Opening Doors of Opportunity, Choice & Success	WSS is an inclusive school; we personalise learning so that everyone can achieve their potential (staff & students) Challenges & change are seen as opportunities to develop skills, knowledge & experience There is always a 'Plan B'	WSS provides opportunities for students to engage in a wide range of extra-curricular events & initiatives within & beyond WSS WSS provides leadership development opportunities for all WSS provides comprehensive Careers & Higher Education counseling, work experience & opportunities for community service (Passport Programme)
R	Relationships & Character	Our behaviour & decisions are values- driven, including mutual respect, self- discipline, confidence & tolerance We are committed to the school vision, 'Excellence Through Teamwork; Success for all We value diversity We connect, collaborate & communicate professionally We all follow the Fab. 5 Rules	WSS builds positive home-school partnerships We promote cultural awareness & harmony We promote partnerships with the Authorities & community We promote character development through the curriculum & beyond We follow a fair, stepped & appropriate Code of Conduct We have high expectations of behaviour for all We teach students how to make smart choices. We nurfure & support within & beyond the WSS community
K	Knowledge, Skills & Understanding	We fully engage with the WSS learning programme We are open to applying new strategies, taking risks & applying learning to new situations	WSS promotes personalised learning so every child is able to experience learning success WSS sets high standards of teaching & learning We promote the application of technological innovation We provide opportunities for students to explore their individual gifts & talents We relate learning to real-life & aim to make learning fun?

WSS Senior Leadership Team (SLT)



Updated 15/6/22

WSS A-Z ... Useful Information



Absent Students (see 'Leave')

Acronyms

Please find below some of the meanings of the many acronyms we use at WSS.

A ALC = Arabic Learning Coach (for Arabic, Islamic Studies & Social Studies for Arabis Teams) AMSF = Assistant Manager School Facilities B BASE = a Reception Baseline Assessment C C CAT4 = Cognitive Abilities Test C Conference room (Rm) C Conf = Conference room (Rm) C Conf = Conference room (Rm) D D D D D D D D D D D D D D D D D D D		Meaning	
C CAT4 = Cognitive Abilities Test	A	Studies & Social Studies for Arabs Teams)	Junior/Primary/Secondary • ASP = After School Programme (Activities,
CNL = Class Newsletter (published Termly) Conf = Conference room (Rm) Cord = Coordinator Deformed = Coordinator EL = ElD = Emirates Identity Card ELL = English Language Learners F = FOH = Front of House (Receptionists, PRE, Registration Team) G = GC = Guidance Counselor (Inclusion, careers, Alumni, counseling, IEPs) GCO = GEMS Corporate Office H = HB = Staff Handbook HL = Home-learning (formerly HW) HOD + Head of Department (secondary subject leader) Department (secondary subject leader) EIP = Individual Behaviour Plan (for ongoing behaviour concerns) EIP = Individual Education Plan (for Wave 1-3 Soff) SEND students) J = JD = Job Description K = L = L = L = L = L = L = L = L = L =	В	• BASE = a Reception Baseline Assessment	•
DOJ = Date of Joining DoKL = Designated Safeguarding Lead (ie. Head of Inclusion & Principal) E	С	 CNL = Class Newsletter (published Termly) Conf = Conference room (Rm) 	• CV = GEMS 4 Core Values (Global Citizenship, Growing by Learning, Pursuing Excellence, Leading
F POH = Front of House (Receptionists, PRE, Registration Team) G • GC = Guidance Counselor (Inclusion, careers, Alumni, counseling, IEPs) • GCO = GEMS Corporate Office H = HB = Staff Handbook • HL = Home-learning (formerly HW) HOD + Head of Department (secondary subject leader) I • ICT/IT = Information, Communication Technology (computer studies) • IEP = Individual Behaviour Plan (for ongoing behaviour concerns) • IEP = Individual Education Plan (for Wave 1-3 SofD SEND students) J • JD = Job Description K • L = Learning Coach • LFQ = Learning Focus Question (WALT) • LM = Line Manager (TL, LC, HOD, Supervisor, SLT) • LO = Lesson Observation M MC = MARCOM, Marketing Coordinator • MLT = Middle Leadership Team (Phase Leaders, Coordinators, HOD, TL) • ND = National Day (UAE celebration) • NL = Newsletter (for Parents) O PASS = Performance Assessment of Self-care Skills • PE = Physical Education • PASS = Performance Assessment of Self-care Skills • PE = Physical Education • PTM = Parent-Teacher Meeting O Q QAT = Quality Assurance Team	D	DOJ = Date of Joining	DSL = Designated Safeguarding Lead (ie. Head of Inclusion & Principal)
Registration Team) G GC = Guidance Counselor (Inclusion, careers, Alumni, counseling, IEPs) GCO = GEMS Corporate Office GRE = Government Relations Executive (Arabic Secretary) H	Е		
counseling, IEPs) GCO = GEMS Corporate Office GRE = Girted & Talented GRE = Government Relations Executive (Arabic Secretary) H HB = Staff Handbook HL = Home-learning (formerly HW) HOD + Head of Department (secondary subject leader) I HCT/IT = Information, Communication Technology (computer studies) IBP = Individual Behaviour Plan (for ongoing behaviour concerns) IBP = Individual Education Plan (for Wave 1-3 SofD SEND students) J JD = Job Description K LC = Learning Coach LFQ = Learning Focus Question (WALT) LM = Line Manager (TL, LC, HOD, Supervisor, SLT) LO = Lesson Observation M MC = MARCOM, Marketing Coordinator MLT = Middle Leadership Team (Phase Leaders, Coordinators, HOD, TL) N ND = National Day (UAE celebration) N ND = National Day (UAE celebration) N ND = National Day (UAE celebration) N PASS = Performance Assessment of Self-care Skills PE = Physical Education PISS = Programme for International Student Assessment Q QAT = Quality Assurance Team	F		•
 HL = Home-learning (formerly HW) HOD + Head of Department (secondary subject leader) I ICT/TT = Information, Communication Technology (computer studies) IBP = Individual Behaviour Plan (for ongoing behaviour concerns) IEP = Individual Education Plan (for Wave 1-3 SofD SEND students) J JD = Job Description LC = Learning Coach LFQ = Learning Focus Question (WALT) LM = Line Manager (TL, LC, HOD, Supervisor, SLT) LO = Lesson Observation M OM = MARCOM, Marketing Coordinator MILT = Middle Leadership Team (Phase Leaders, Coordinators, HOD, TL) ND = National Day (UAE celebration) NL = Newsletter (for Parents) P P = Principal PASS = Performance Assessment of Self-care Skills PE = Physical Education PRT = Parents Relations Executive PRT = Parent-Teacher Meeting Q QAT = Quality Assurance Team 	G	counseling, IEPs)	 parent company) G&T = Gifted & Talented GRE = Government Relations Executive (Arabic
Education Education IR = Incident Report	Н	• HL = Home–learning (formerly HW) HOD + Head of	• HR = Human Resources
Job Description Continuous process Continuous	Ι	 (computer studies) IBP = Individual Behaviour Plan (for ongoing behaviour concerns) IEP = Individual Education Plan (for Wave 1-3 SofD 	Education • IR = Incident Report
L C = Learning Coach LFQ = Learning Focus Question (WALT) LM = Line Manager (TL, LC, HOD, Supervisor, SLT) LO = Lesson Observation M O MC = MARCOM, Marketing Coordinator MLT = Middle Leadership Team (Phase Leaders, Coordinators, HOD, TL) N ND = National Day (UAE celebration) NL = Newsletter (for Parents) P P = Principal PASS = Performance Assessment of Self-care Skills PE = Physical Education PISA = Programme for International Student Assessment Q O QAT = Quality Assurance Team LSA = Learning Support Assistant (for Wave 3 SofD students) N LSA = Learning Support Assistant (for Wave 3 SofD students) NUM Students NUM = Learning Support Assistant (for Wave 3 SofD students) NUM = Learning Support Assistant (for Wave 3 SofD students) NUM = Learning Support Assistant (for Wave 3 SofD students) NUM = Learning Support Assistant (for Wave 3 SofD students) NUM = Learning Support Assistant (for Wave 3 SofD students) NUM = Learning Support Assistant (for Wave 3 SofD students) NUM = Last Working Day (in school) NMOE = Ministry of Education NSO = Manager School Operations (Admin Officer) NLS = National Literacy Strategy (UK NC) NNS = National Numeracy Strategy (UK NC) PPT = Powerpoint presentation (or ppt) PRE = Parents Relations Executive PRT = Parents Relations team (FOH; PRE, Registrar, Receptionist, Admissions Secretary) PTM = Parent-Teacher Meeting	J		•
L C = Learning Coach LFQ = Learning Focus Question (WALT) LM = Line Manager (TL, LC, HOD, Supervisor, SLT) LO = Lesson Observation M O MC = MARCOM, Marketing Coordinator MLT = Middle Leadership Team (Phase Leaders, Coordinators, HOD, TL) N ND = National Day (UAE celebration) NL = Newsletter (for Parents) P P = Principal PASS = Performance Assessment of Self-care Skills PE = Physical Education PISA = Programme for International Student Assessment Q O QAT = Quality Assurance Team LSA = Learning Support Assistant (for Wave 3 SofD students) N LSA = Learning Support Assistant (for Wave 3 SofD students) NUM Students NUM = Learning Support Assistant (for Wave 3 SofD students) NUM = Learning Support Assistant (for Wave 3 SofD students) NUM = Learning Support Assistant (for Wave 3 SofD students) NUM = Learning Support Assistant (for Wave 3 SofD students) NUM = Learning Support Assistant (for Wave 3 SofD students) NUM = Learning Support Assistant (for Wave 3 SofD students) NUM = Last Working Day (in school) NMOE = Ministry of Education NSO = Manager School Operations (Admin Officer) NLS = National Literacy Strategy (UK NC) NNS = National Numeracy Strategy (UK NC) PPT = Powerpoint presentation (or ppt) PRE = Parents Relations Executive PRT = Parents Relations team (FOH; PRE, Registrar, Receptionist, Admissions Secretary) PTM = Parent-Teacher Meeting	K	•	•
 MLT = Middle Leadership Team (Phase Leaders, Coordinators, HOD, TL) MSO = Manager School Operations (Admin Officer) Mtg. = Meeting NLS = National Literacy Strategy (UK NC) NNS = National Numeracy Strategy (UK NC) NNS = National Numeracy Strategy (UK NC) PPT = Powerpoint presentation (or ppt) PRE = Parents Relations Executive PRT = Parents Relations team (FOH; PRE, Registrar, Receptionist, Admissions Secretary) PTM = Parent-Teacher Meeting 	L	 LFQ = Learning Focus Question (WALT) LM = Line Manager (TL, LC, HOD, Supervisor, SLT) LO = Lesson Observation 	students) • LW = Learning Walk • LWD = Last Working Day (in school)
 NL = Newsletter (for Parents) NNS = National Numeracy Strategy (UK NC) P P = Principal PASS = Performance Assessment of Self-care Skills PE = Physical Education PISA = Programme for International Student Assessment PE = Parents Relations Executive PRT = Parents Relations team (FOH; PRE, Registrar, Receptionist, Admissions Secretary) PTM = Parent-Teacher Meeting QAT = Quality Assurance Team 	M	• MLT = Middle Leadership Team (Phase Leaders,	• MSO = Manager School Operations (Admin Officer)
 P = Principal PASS = Performance Assessment of Self-care Skills PE = Physical Education PISA = Programme for International Student Assessment Q = QAT = Quality Assurance Team PPT = Powerpoint presentation (or ppt) PRE = Parents Relations Executive PRT = Parents Relations team (FOH; PRE, Registrar, Receptionist, Admissions Secretary) PTM = Parent-Teacher Meeting 	N		
 PASS = Performance Assessment of Self-care Skills PE = Physical Education PISA = Programme for International Student Assessment PRE = Parents Relations Executive PRT = Parents Relations team (FOH; PRE, Registrar, Receptionist, Admissions Secretary) PTM = Parent-Teacher Meeting 	O	•	•
	P	 PASS = Performance Assessment of Self-care Skills PE = Physical Education PISA = Programme for International Student 	 PRE = Parents Relations Executive PRT = Parents Relations team (FOH; PRE, Registrar, Receptionist, Admissions Secretary)
R • Rm = room •	Q	• QAT = Quality Assurance Team	•
	R	• Rm = room	•

S	 SAR = Social Academic Report SDP = School Development Plan SEF = Self Evaluation Form SEND = Special Educational Needs & Disabilities (Students of Determination) SENDCO = Special Educational Needs & Disabilities Coordinator (now called HoI) 	 SLT = Senior Leadership Team (P, VP, AP, LC, Deputy Heads of Section, MSO) SofD = Students of Determination (SEND) SPEA = Sharjah Private Education Authority (our MOE) SSC = Schools' Support Centre (GEMS Corporate Office) St = student/s
Т	 TA = Teaching Assistant TBC = To be confirmed TIMSS = Trends in International Maths & Science Study 	 TL = Year Group Team Leader (was GTL) Tr. = Teacher/s Tchg = Teaching
U	•	•
V	• VP = Vice Principal	•
W	 WALT = We are learning to (the learning objective) WB = Weekly Bulletin (staff notices, information, diary dates) 	 WILF = What I am looking for (What the st. has to produce; the learning outcome) WL = Warning Letter WSS = GEMS Westminster School, Sharjah
X	•	•
Y	•	•
Z	•	•

Activities & Events

Our school vision, in line with English National Curriculum objectives, focuses on holistic student development (both academic & character). Our calendar includes leadership opportunities, sports competitions, assembly shows, concerts, Inter-school Quran Competition, Science Fair, Subject Weeks & other innovation events, which provide a range of learning & memorable experiences for our children. Activities and events vary each year & will be informed to you. These are some that your children may enjoy (subject to COVID health & safety protocols):

Example of Possible Annual Events			
Student Leaders' Investiture	Class Assemblies	Parent Engagement activities, Coffee	
After School Activity Programme	Inter-school Quran Competition	morning sessions & PPP	
(ASP), Science Fair,	Achievement Assembly (Termly)	Citizenship Week & International Day	
UAE National Day Celebrations	Sports Days	Educational & Wellbeing Trips	
Flag Day activities	Concerts and 'Talentastic' Show	Innovation Fair, Careers Fair,	
Transition Day, International Day	Inter-House & Inter-School	Mother's Day Celebration	
Subject Days/Weeks	competitions	Sports Teams competitions	

Admission & Re-Enrollment (See also 'Fees')

Please note following admission procedure:

- 1. Parent **Registers online & receives** a unique SR ID.
- 2. Child is invited for the **Assessment/Interview**.
- 3. Parent informed PASSED or FAILED. Admission will be offered to PASSED students subject to seat availability.
- 4. Parent submits all required documents & pays the **seat booking fee** within given deadline. This fee **is deductible from T1 fees, but is non-refundable in any case.**
- 5. All students must clear full T1 fees & submit all required documents & EID before being assigned & admitted to class.

Re-enrollment needs to be done each year by the deadline given, to <u>book a seat for the following academic year</u>.

- a. **Re-enrollment conditions & deadlines will be published in advance in the Newsletter** (usually linked to payment of Term 2 fees, number of Warning Letters, signing of Conditional Admission letter, etc).
- b. The re-enrollment process is 1) Clear outstanding fees; 2) visit online account to re-enroll, & then 3) Payment of Re-enrollment Fee.
- c. Failure to follow the re-enrollment process within the given deadline will lead to loss of seat for the following academic year.
- d. All students must clear T1 fees & submit all required documents & EID before joining class for the new academic year.

A. Required Documents for Completing Enrolment & Class Assigning, if seat reserved:

- Immunization card copy, vaccination card copies and medical file (from current School).
- Copy of Attested Final Report Card in Emirate Educational Authority format
- Copy of Attested Transfer Certificate.
- Valid Passport, Visa and Emirates ID copies for student and Parents. (Please ignore this if you have already submitted these documents and the same is valid until September 2023.)
- Original Emirates ID for student and parents.
- For Year 11, 12, 13 (Grade 10,11,12) students, please bring the copies of below documents as well:
 - Copy of Attested final report cards for previous 2 years
 - **o** Copy of Attested IGCSE/GCSE examination certificates
 - Equivalency certificate and certificate of transferring curriculum: It is required if the student is coming from a School outside UAE (applicable for all curriculum) and if the student is coming from a School Inside UAE except British and Ministry curriculum. You must apply for a transfer through the Ministry of Education website with the link given below.

https://www.moe.gov.ae/Ar/EServices/ServiceCard/pages/CertEquivalentMove.aspx

- B. <u>Required attestation details for Report Card and Transfer Certificate</u> (follow as applicable, depending which school your child has come from):
- 1. Coming from a School inside Sharjah
- Copy of Year-end Report Card stamped, signed by the School and approved by SPEA.
 - o For Year 11, 12, 13 (Grade 10, 11, 12) students, please bring the copies of below documents as well:
 - Previous 2 years report card copy approved by the Emirate Educational Authority.
 - Copy of IGCSE/GCSE examination certificates approved by the Emirate Educational Authority
 - For Yr10/Gr9 and above admissions, Transfer certificate and report card both needs to be attested same as explained in the Transfer certificate attestation details.
- Copy of Transfer Certificate attested by the Emirate Educational authority (or) Fee clearance letter from the current school.
- 2. Coming from a School in another Emirate (applicable for everyone within UAE except Sharjah)
- Transfer Certificate Copy attested by the Emirate Educational Authority
- Copy of Year-end Report Card stamped and signed by the School
 - o For Year 11, 12, 13 (Grade 10, 11, 12) students, please bring the copies of below documents:
 - Previous 2 years report card copy attested by the Emirate Educational Authority.
 - Copy of IGCSE/GCSE examination certificates attested by the Emirate Educational Authority
 - For Yr10/Gr9 and above admissions, Transfer certificate and report card both needs to be attested same as explained in the Transfer certificate attestation details.
- 3. Coming from outside UAE (except GCC countries)
- Copy of Attested Transfer Certificate (attestation as below):
 - 1. School stamp and Principal signature.

- 2. Ministry of education in the origin Country.
- 3. Ministry of foreign affairs of the origin country or country's Consulate.
- 4. Ministry of foreign affairs of UAE

• Copy of Year End Report Card signed and stamped by the School.

- o For Year 11, 12, 13 (Grade 10, 11, 12) students, please bring the copies of below documents as well:
 - Previous 2 years report card copy attested by the Ministry of foreign affairs of UAE.
 - ❖ Copy of IGCSE/GCSE examination certificates attested by the Ministry of foreign affairs of UAE.
- For Y10/G9 and above admissions, Transfer certificate and report card both needs to be attested same as explained in the Transfer certificate attestation details.
- 4. Coming from a School in Gulf Countries (any country of GCC)
- Copy of Attested Transfer Certificate (attestation as below):
 - 1. School stamp and Principal signature.
 - 2. Ministry of Education in the origin Country.

• Copy of Year-end Report Card signed and stamped by the School.

- o For Year 11, 12, 13 (Grade 10, 11, 12) students, please bring the copies of below documents as well:
 - Previous 2 years report card copy attested by Ministry of Education in the origin country.
 - Copy of IGCSE/GCSE examination certificates attested by Ministry of Education in the origin country.
- For Y10/G9 and above admissions, Transfer certificate and report card both needs to be attested same as explained in the Transfer certificate attestation details.

C. Admission Clearance Process:

- 1. Visit the Registration office with all the valid documents to complete the file. Clearance form will be issued by the Registration office once the documents completed.
- 2. Visit the clinic with the clearance form issued by the Registration office to submit the medical file, vaccination card copies and get the signature.
- 3. Visit the School cash counter to clear the Term fee and get the signature.
- 4. Visit the Registration office again with the signed clearance form (signed by Cashier and clinic) to get the class assigned for your child.
- 5. Please submit the clearance form to the Form Tutor to start the class.
- **D.** Admission Ages & Cut Off Dates (dates change each year):

Grade/Year	Age Criteria as on 31st Aug 2023	Born In
Pre-KG/FS1	3 -4Years	1/9/2019 to 31/8/2020
KG1/FS2	4-5 Years	1/9/2018 to 31/8/2019
KG2/Year 1	5-6 Years	1/9/2017 to 31/8/2018
Grade 1/Year 2	6 -8 Years	1/9/2016 to 31/8/2017
Grade 2/Year 3	7 - 8 Years	1/9/2015 to 31/8/2016
Grade 3/Year 4	8–9 Years	1/9/2014 to 31/8/2015
Grade 4/Year 5	9– 10 Years	1/9/2013 to 31/8/2014
Grade 5/Year 6	10- 11 Years	1/9/2012 to 31/8/2013
Grade 6/Year 7	11- 12 Years	1/9/2011 to 31/8/2012
Grade 7/Year 8	12 – 13 Years	1/9/2010 to 31/8/2011
Grade 8/Year 9	13- 14 Years	1/9/2009 to 31/8/2010
Grade 9/Year 10	14 – 15 Years	1/9/2008 to 31/8/2009
Grade 10/Year 11	15 – 16 Years	1/9/2007 to 31/8/2008

Grade 11/Year 12	16 - 17 Years	1/9/2006 to 31/8/2007
Grade 12/Year 13	17 – 18 Years	1/9/2005 to 31/8/2006

Admission Criteria for Junior Section

Based on the UK EYFS curriculum and expected levels, the following are the criteria for Junior Section admission:

	Nursery/Pre-KG (Age 3-4) Admission Expectations a child should be able to achieve at least expected or exceeding level in age band:			
Literacy	Numeracy	Communication	Personal social and Emotional development	
 Enjoy drawing freely Develop play around favourite stories using props. Notices some print like the first letter of their name. Add marks to their drawing and gives meaning like "that is mummy" 	 Takes part in finger rhymes with numbers Can combine objects like stacking blocks and cups. Attempts to count in numbers. Can solve simple puzzles of 3 to 4 objects/pieces. Can compare sizes using the language like "big" and "small" 	 Can shift attention from one task to another however by calling child'sname he will pay attention Child has vocabulary of 300 words. Can follow the instruction with three key words like can you wash dolly's face? Can understand actionwords. 	 Starts to enjoy the company of other children and want to play with them. Can say if they are sad or happy and sometimes explains why. Starts taking turn instead of grabbing what they want. 	

	FS2/KG1 (Age 4-5) Admission Expectations a child should have attended Nursery & be able to achieve at least expected or exceeding level in age band of (30-50) months:				
Literacy I can join in with my	Numeracy I show interest in	Communication • I listen to the stories	Personal social and Emotional development I like to play in group		
favourite stories and rhymes. I know that stories have beginning, middle and end. I can recognise and copy myname. I can hold the pencil correctly and form recognisable letters. I can write the initial sounds of the words. I hold the books right way upand turn the pages carefully when I look at it on my own.	 I show litterest in number games like putting my farm animals in 2 fields, then in 3 fields. I can count claps and jumps as well as things like apple and buses and dinosaurs. I can recognise and count numbers till 10. I know how many objects in a set of 10. 	 and I can talk about them. I can understand the use of objects like what do we use for cutting. I can speak longer sentences using because. I can ask questions and answer your question. I am able to tell about my needs. 	with my friends. I can ask my friends toplay with me. I would like to help you when needed like cleaningup the class room. I can always wait for myturn. I can share toys with myfriends.		

Year 1/KG2 (Age 5-6) Admission Expectations
A child should be able to achieve at least expected or exceeding level in age band:

Literacy	Numeracy	Communication	Personal social and Emotional development
 I can read short sentences like "I can go" I can tell about the characters in the story. I can say the sounds I hear in the word like "bag". I can write words like "the" and "was" 	 I can use numbers from 1 to 20in the right order when I am counting things or singing rhymes. I can add groups of things together. I can take away things from a group to tell how many I am leftwith. I can make patterns and tell youabout it. I can use words like "big", "small", "heavy", "light", "in" 	 I can tell you what has happened and what might happen next as you share a story with me. I can make up my ownstories. I can use words like "Iwent" or I am going instead of "I go". I can tell the order of theevents. 	 I can play with my friends and also listen to their ideas. I can talk to my friends about feeling happy, excited, sad, cross or worried. I know what I should do about sharing toys and keeping safe.

Age & Year-Grade Equivalency

WSS offers FS1 (Nursery/Pre-KG, age 3) up to Year 13 (Grade 12, age 18) classes. Grade 1 is equivalent to Year 2,& Grade 12 is equivalent to Year 13 etc.

When a child transfers from a school using 'Year' to one that uses 'Grade' (or 'visa-versa), or where classes are assigned as per Transfer Certificate (TC) & not age, the equivalency following table will apply in UAE.

Grade-Year Equivalency			
AGE REQUIREMENT in England	Year (ENC schools in UK)	Grade	
3 YEARS	Nursery (FS1)	Pre-KG	
4 YEARS	Reception	KG1	
5 YEARS	YEAR 1	KG2	
6 YEARS	YEAR 2	Grade 1	
7 YEARS	YEAR 3	Grade 2	
8 YEARS	YEAR 4	Grade 3	
9 YEARS	YEAR 5	Grade 4	
10 YEARS	YEAR 6	Grade 5	
11 YEARS	YEAR 7	Grade 6	
12 YEARS	YEAR 8	Grade 7	
13 YEARS	YEAR 9	Grade 8	
14 YEARS	YEAR 10	Grade 9	
15 YEARS	YEAR 11	Grade 10	
16 YEARS	YEAR 12	Grade 11	
17 YEARS	YEAR 13	Grade 12	

E. Admission Clearance Process:

6. Visit the Registration office with all the valid documents to complete the file. Clearance form will be issued

- by the Registration office once the documents completed.
- 7. Visit the clinic with the clearance form issued by the Registration office to submit the medical file, vaccination card copies and get the signature.
- 8. Visit the School cash counter to clear the Term fee and get the signature.
- 9. Visit the Registration office again with the signed clearance form (signed by Cashier and clinic) to get the class assigned for your child.
- 10. Please submit the clearance form to the Form Tutor to start the class.

Assembly

Parents are invited to join us for their child's class assembly & other events (subject to COVID safety protocols). Assembly days are flexible & will be informed by the Class/Form Teacher.

Usual Assembly Programme (subject to change)

Standing:

1. UAE National Anthem

Sitting:

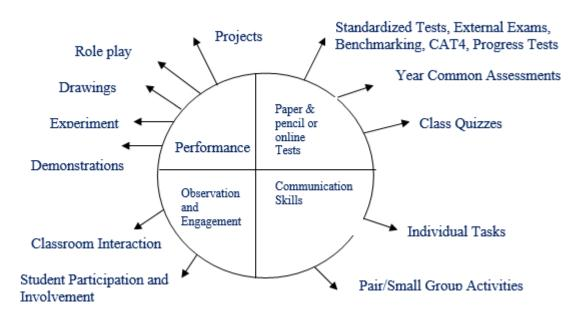
- 2. Recitation of the Holy Quran (arranged by the Islamic Team)
- 3. Birthday wishes
- 4. Programme by a class
- 5. Address by SLT

Standing:

6. School Song

Assessment, Exams and Reports

- Teachers use a range of internal & external assessment tools to help them to gather the best evidence to identify students' progress & achievement (see diagram below).
- Students' progress is measured against English National Curriculum expectations.
- Student Progress Reports are issued at the end of every Term (subject to clearance of Term fees & submission of all required SPEA registration documents).



Cheating in Assessments/Exams

- WSS has a zero tolerance for cheating in assessments/exams. Cheating is a serious disciplinary issue because students are practicing for the prestigious international Cambridge & EDEXCEL Examination Board exams, which do not tolerate cheating of any kind.
- Schools or individual students who cheat/allow cheating or attempt to cheat would be disbarred from taking international Board examinations. Therefore, we train out students from a young age that any kind of cheating (copying, talking, using hidden notes, asking others for answers, taking parent help during an exam, swapping papers or using electronic devices etc. to search for answers during an examination) are unacceptable & not tolerated.
- Any student caught cheating will be disbarred from taking that particular examination & would receive '0' for that paper. The student would lose those marks, which would impact on their Term Report grade.

Subject Attainment Grading System (subject to Change)

Grad	es:			
Acad	Academic Grade			Effort Grade
	%	Comment		
A*	96-100%	Outstanding		1 Extremely Conscientious
A	90-95%	Very Good		
В	75-89%	Good		2 Consistent effort
С	60-74%	Acceptable (Pass for Secondary)	or	3 Satisfactory effort
D	50-59%	Weak (Pass for Primary)	•	4 More effort/support
F	<50%	Fail		required
FA		Failure Due to Absence		Little evidence of effort

Missed exams Policy:

- If a student misses an end-of Term/end-of year exam, but **brings a medical certificate** (or Positive PCR/Influenza Report), the student will be given a Report grade based on continuous assessment. Assessments are not rescheduled.
- If a student misses a mid-term assessment but brings a medical certificate, the assessment may be rescheduled (at SLT discretion).
- If there is no medical certificate, we do not reschedule any exam or give any marks instead of the exam. Those marks are lost from the Report grade.

Weighting for Reports (subject to change)

• Weighting for Term Reports is usually 50% Continuous Assessment plus 50% Term Exam. Assessments are conducted F2F in class.

Attendance & Punctuality (see also 'Absence' above & Leave' below)

- The MOE requires that students attend school for a minimum number of school days. Students could fail the year if their attendance falls below the required number of days (see 'Leave' for further details).
- Being punctual to school teaches the students **the lifelong value of punctuality & time management**. Being frequently late is a disciplinary issue.
- Registration time is from 7:20am.
- Students arriving after 7:30am are marked as Late.
- Students arriving at/after the end of the Registration period will be marked 'Absent'.
- As part of our discipline policy students who are **repeatedly late will be issued Incident Reports**, **Warning Letters**, and parents will be called.
- A record of late days is maintained by Reception for SLT follow-up, as part of our Code of Conduct.

- Please send a Planner note/email for any short leave (1-3 days) & a medical certificate along with a Leave Application Form (from PRE) for any longer mid-Term leave/absence.
- Please complete & submit a formal leave request (as below, & available with PRE) for any leave during Term time.

Babysitting (Optional, Paid, for F\$1--Y1 students only, from early hometime until the later hometime)

To ensure the wellbeing of your child, we request that you:

- Pick up your child from the classroom/Babysitting Room promptly at end of day.
- If you arrive earlier than end-of-day, kindly wait in Reception.
- If you are later than the standard home time please collect your child from the Babysitting/Late Room. Babysitting charges will apply (charged by the day).
- If you are unable to collect or bus your FS1-Y1 child home at the earlier end-of-day, there is **paid Babysitting** available until the later end-of-day. If you wish to use the Babysitting facility, please:
 - 1. Collect & complete the Babysitting form from PRE (see form below)
 - 2. Pay at Cashier & hand the signed form back to PRE (who will also sign it)
 - 3. PRE sends the form to the teacher ASAP
 - 4. Tr. signs it & file it in the student Portfolio.
 - 5. Tr. ensures the child goes to Babysitting
 - 6. Parents picking up their child after 1:15pm will be charged Babysitting fees (@ AED21/ per day).

ws.	Ontional ES to Voca	Date:			
	Optional FS to Year 1 Babysitting		Updated 4/7/22		
Child's nam	e:	Class:			
Father's con	Father's contact number:				
Mother's co	Mother's contact number:				
Start date for Activity Babysitting arrangement: End date of Activity Babysitting arrangement:			Babysitting arrangement:		

Dear WSS Principal,

Subject: Request for Optional FS-Y1 Babysitting

We understand that FS to Year1 school timings are shorter. However, we are unable to collect our child at the earlier time, or send by the early bus. We request for our child to stay in school until the later home-time in optional, paid Babysitting.

We understand & approve that:

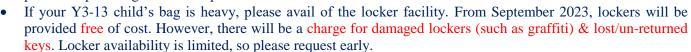
- The optional Babysitting arrangement is beyond regular teaching timings, so needs to be paid.
- Unpaid due fees will be added to my child's fee account.
- I will clear unpaid Babysitting fees before any Report or other document is released by school.
- Babysitting is charged @ AED84 per week, or AED21/- per day. VAT is applicable at 5% & is non-refundable in any case.
- Refunds will be given for any paid unused days following the submission of a 'discontinuation of Babysitting' letter to school in advance. Refunds will be given from the date of receipt of the Discontinuation Letter, & will be exclusive of VAT.
- There is a 5% discount if I pay the full Term in advance, & a 10% discount if I pay for the whole year
 in advance (if discount is given, it would will be deducted from any refund).
- I will collect my OT child promptly at the end of day.

Term	Number of working days in the Term	Total Term Fee			
1					
2					
3					
Term o	Term charge if paid in full in advance (minus 5%)				
Annua	Annual cost if paid in full in advance (minus 10%)				

Signed:	Parent	Date:	
For School Admin:			
	Date	Signed	
Amount paid:		Accounts:	
Request received by PRE/SLT		PRE/SLT:	
Request received by Class Teacher		Teacher:	
Request received by Babysitting Coordinator		BC:	

Bags

- For safety reasons, currently, trolley bags are not allowed in the Junior Section. However, from September 2023, no trolley bags will be allowed in school (there is limited space for a big bag, wheels are a trip hazard, & handles that stick out are a safety hazard).
- Students must bring the regular backpack style of bag that hangs safely on a corridor hook (Juniors) or can be stored neatly in class (Y3-13).
- If your child uses bus transport, please be aware that there is limited space for please keep the bag as small as possible.





bags, so

Behaviour Policy; WSS Code of Conduct

We believe that everyone has the right to feel safe, respected & valued in school. This applies to students, parents & staff.

Fab. 5 Behaviour Rules for Learning

>	6	WSS Fab. 5 Rules for S	Success	Updated: 4/11/18
Fab. 5	Fab. 5 Rules This means:		My Character Traits, attributes & behaviours	Islamic Values
1	We do our best	I am hardworking. I am ready for lessons & assessments, with HW, revision, classwork & projects completed on time, having the necessary books, Planner & materials I am punctual; I arrive to school & class on time	I am motivated I persevere I am confident I am resilient I am optimistic	Courage Being Proactive And Active The Value Of Seeking Education
2		I wear smart, correct uniform to school I clear-up after lessons, snack and Break	I have drive and show grit I have ambition I am conscientious I am curious I am curious	Manners
2	respect each other	 I respect others' right to a peaceful, dignified existence; making sure that my words and actions do not hurt, disturb or offend others. I am Tolerant. I value, respect & accept others' differences I avoid shouting, sarcasm, teasing, insults, swearing and offensive 	I am honest I have integrity	Respecting & Loving Family & Others Honesty & Fidelity
		language. I respect authority, the rights & property of others. I am honest & trustworthy. I do not take things that don't belong to me.		Fairness Intellectual Tolerance
	We listen to learn	I follow staff directions promptly I listen when the teacher is talking. I listen politely to classmates I am accountable, reliable and responsible for my choices & actions.	I have focus	Giving And Seeking Advice
*	We are safe and sensible	 I am accountable, reliable and responsible for my choices & actions I make sensible choices considering my own & others' safety & learning I move in an orderly way & walk safely in corridors I put my rubbish in a bin to keep my classrooms & school clean & healthy I use the washroom responsibly 		Being Mindful And Calm
5	We work together	I support our school motto 'Excellence Through Teamwork; Success For All' I co-operative with staff, students and parents to improve my own and others' learning I negotiate to problem-solve with helpful words, not anger, fists or feet	I am neighbourly	Collaboration Family Values Forgiveness Generosity Kindness Volunteer Work
	TUN	I am polite, courteous, considerate and helpful I work positively with others in groups, pairs & teams.		Community Collaboration

- Poor, disrespectful or unsafe behaviour undermines wellbeing & the quality of the learning environment, so is unacceptable.
- In line with the MOE Behaviour Bilo, we have a stepped approach to discipline management, involving rewards and consequences. This is to encourage self-discipline & problem-solving, as well as to ensure a safe, happy & productive learning environment for all our students.
- All members of WSS community (including parents) are expected to model the school's **Code of Conduct**, as well as model & respect local/GEMS norms, culture & values.
- The MOE Student Behaviour Management Bilo includes the annual allocation of 100 Behaviour Marks, which can be deducted for WLs or Incident Reports.
- Certificates for Outstanding behaviour may be awarded for 1) Personal development, 2) Appreciating Islamic values & respecting the identity, heritage & culture of UAE & world cultures, 3) Social responsibility, leadership & innovation.

Examples of Rewards:

Examples of Positive Actions by Student	Examples of Positive Reinforcement
Following School's Code of Conduct	Housepoints
Following the Fab. 5 Rules for Success.	Student given Class Leadership role
Community service, charity, recycling, Passport Community	Earns Star Student of the Month
Service etc Working hard, neatly and independently.	Joins Student Council
Being polite and respectful.	Student receives verbal & written positive remarks
Exceling in academics, projects etc.	Work displayed and shown to other classes and teachers
Working well in a group, helping others.	Appointed as class buddy,
Completing Home Learning tasks.	Reads to other classes
Using cursive handwriting.	Library Monitor. Library awards.
Reading and sharing stories.	Student given praise or star sticker.
Helping the Librarian, reading more books.	
Picking up litter, using the bin, cleaning class, tidying up.	

Examples of Consequences:

WSS & MOE Stepped Approach to Behaviour Management:

- Parents sign the Home-School Contract on joining WSS, in which parents agree to support the school's discipline policy.
- Students are expected to learn from their mistakes & reflect on 'how to do better next time'. Students who repeat irregularities & receive more than one WL would have an IBP (Individual Behaviour Plan) managed by Head of Inclusion/GC.
- Staff monitor & follow-up behavioural issues in a fair, consistent manner. Incidents are reported in the students' Planner &/or recorded using the Incident Report (IR) format, which is filed in the student's Portfolio. Multiple Planner notes/Incident Reports over time & serious safety issues would lead to a Warning Letter.
- From the initial Behaviour Marks, deductions can be made for violations of 4 different categories, depending on the seriousness of the violation. Points are deducted depending on the category of the violation, at 2/4, 8, 12 & 20 points each violation. Deductions & Outstanding Points are totaled at the end of each Term & Year. Details of categories & example violations are below.
- Warning Letters are issued immediately for serious violations (such as fighting or cheating in exams) or due to repeated irregularities over time.
- After 2 Warning Letters, a child's re-enrollment would be blocked & the child would be 'On Probation'.
- Students whose behaviour does not significantly improve would not be readmitted for the following academic year.
- The following table outlines the general stepped approach to discipline. However, the route may be fast-tracked or reviewed considering the level of violation.

Example of Behaviour Violations (as per MOE Bilo, 2018-2019) for FS-Y3

- 1. Being late for more than 10 minutes
- 2. Absence by more than 3% without an excuse
- 3. Non-compliance with uniform
- 4. Lack of personal hygiene (hair, nails, clothing)
- 5. Lack of following positive behaviour rules inside & outside classroom, such as maintaining calm & discipline
- 6. Misuse of electronic devices.
- 7. Misuse of school facilities.
- 8. Misuse of learning resources.
- 9. Verbal abuse.
- 10. Writing on school walls & vandalising school buses & furniture.
- 11. Inciting to provoke, threaten or intimidate any child.
- 12. Frequently keeping some educational resources (stealing).
- 13. Long hair for boys & western hair cuts

Example of Behaviour Irregularities (as per MOE Bilo, 2018-2019) for G3-12/Y4-13

First Category (minor) Violations (1^{st} time Planner note, 2^{nd} time IR sent home, 3^{rd} time 2 marks deducted, 4^{th} time 4 points deducted & subsequent repetitions):

- 1.1; Being late without acceptable justification.
- 1.2; Non-compliance with uniform (school or PE)
- 1.3; Failure to bring books/school supplies
- 1.4; Failure to follow positive rules of behaviour inside/outside class
- 1.5; Sleeping in class
- 1.6; Eating in class without justification
- 1.7; Non-compliance about completing HW & assignments.
- 1.8; Bringing any means of communication, such as mobile (p46; 1st time confiscate until end of day, 2nd time deduct 2 marks & confiscate for one week, third time deduct 4 marks & confiscate for the rest of the Term)
- 1.9; Misusing electronic devices, such as playing games & misusing headphones 1.10; Any similar action.

Second Category Violations (Medium Risk) 1st time (IR sent home, 2nd time IR/WL with -8 marks. From 3rd time, st. can be given internal exclusion for 1-3 days)

- 2.1; Repeating the irregularities of the first Level more than 3 times
- 2.2; Absence from school without acceptable excuse, including before or after holidays & weekends, or for exams
 - 2.3; Entering or leaving the classroom without permission during the session, or not attending sessions/activities without an excuse.
- 2.4; Inciting to provoke, threaten or intimidate
- 2.5; Violating public morals, such as dressing/styling to resemble the other gender
- 2.6; Writing/damaging school/bus walls or furniture.
- 2.7; Taking, possession, sharing photos of staff/students without their permission
- 2.8; Verbal abuse
- 2.9; Smoking in school or possessing any smoking tools.
- Private License holders who use private cars without obtaining necessary school approvals.
- 2.11; Trying to steal.
- 2.12; Misuse of Means of communication, such as Mobile on trips.
- 2.13; Any similar action.

First Category Violations

Third Category Violations

Fourth Category Violations

Third Category Violations (Dangerous) (1st time -12 marks plus written WL. St. can be banned from bus for repetitions, excluded from school for 1 week as per MOE approval)

- 3.1; Repetition of one of the Second Degree Irregularities more than 3 times
- 3.2; Leaving school without permission/escaping during the school day
- 3.3; The acquisition, possession, display & promotion of unauthorized materials, information, electronic materials & those contrary to values, morals, etiquette & public order or modesty.
- 3.4; Defaming peers or staff on social media
- 3.5; Bringing or possessing white weapons or similar in school
- 3.6; Sexual harassment in school
- 3.7; Physical assault of peers or staff (physical bullying)
- 3.8; Systematic theft or concealment
- 3.9; Attempt to destroy/damage school equipment/facilities & seize them.
- 3.10; Tampering of or vandalising buses, harming Driver/Conductor or road users.
- 3.11; For License holders, driving recklessly around school, failure to follow safety rules & security instructions.
- 3.12; Failure to deliver means of communication (Mobile)
- 3.13; Any similar action.

Fourth Category Violations (Very Serious) (1st time -20 marks). Exclusion from school pending investigation. Excluded from Government school system)

- 4.1; Repetition of one of the Third Degree Irregularities more than 3 times
- 4.2; Use of means of communication (eg. Mobile) for illegal/immoral activity, or in any way that harms the education foundation or its employees/users.
- 4.3; Destroying or damaging school equipment/facilities & seize them.
- 4.4; The acquisition, possession or use of firearms, white weapons or the like in school
- 4.5; Sexual abuse in school
- 4.6; Physical assault leading to injury of peer or staff
- 4.7; Leaking exam questions, or participating in any way
- 4.8; Causing fires in school
- 4.9; Impersonating others in school dealings or forging school documents.
- 4.10; Abusing political, religious or social symbols of the State
- 4.11; Possession, bringing, promotion or use of any kind of narcotic drugs or psychotropic substances, or being under the influence.
- 4.12; Broadcasting or promoting extremism or atheistic ideas & beliefs against the social & political systems of society.
- 4.13; Any similar actions.
- 4.14; Insulting the divine religions, or provoking all that causes strife at school.

Stepped follow-up Action by WSS Staff

Prevent-Developmental-Therapeutic

- 1. Verbal warning by concerned staff.
- 2. Note in Student's Planner by concerned staff.
- 3. Loss of HP/responsibilities/privilege.
- 4. Break Detention
- 5. Behaviour Incident Report
- 6. Student writes an apology letter
- 7. Incident Report including deduction of Behaviour Marks
- 8. St. referred to Inclusion Team for Counseling
- 9. Social Academic Report (SAR) sent home.
- 10. Code of Conduct Promise Letter signed by student & sent home.
- 11. Parent asked to meet SLT & sign an Agreement Letter
- 12. Parent pays for any loss/damage
- 13. Warning Letter sent home.
- 14. St. put 'On Report' for repeated violations & has an Individual Behaviour Plan (IBP) from Inclusion Team.
- 15. Community service in WSS
- 16. After WL2, st. put on an Individual Behaviour Plan by Inclusion Team.
- 17. Internal suspension Study Temporary Suspension Decision letter (p59)
- 18. 2nd WL, st. 'On Probation'. Re-enrollment blocked for the following year. If st. passes 'On Probation' parent signs a 'Conditional re-admission' Letter for Sept.
- 19. After 2nd/3rd WL (before 1st May), 'No Place September' Letter sent home.
- 20. File referred to MOE SPEA in case of mid-year Level 4 irregularities
- 21. MOE Transfer to another school letter

Birthdays & Parties (As per our Healthy Lifestyle Policy)

- Birthday & Party Food; sugar & chemicals may contribute to hyperactivity this is not healthy or conducive to learning. Therefore, if parents wish to send a treat to the class, students may bring healthy fruit treats to share only. Junk food (cake, sweets, chocolate, chips & biscuits) is not allowed at all (unless there is a published 'Junk Food Amnesty' for school events such as International Day or end-of-Term Party). Junk food will be sent back home if brought in to school.
- Please avoid sending unwrapped food for sharing, during the COVID pandemic.
- No 'Goody Bags'. Some are unable to afford these, so better to stick to fruit treats.
- Parents must **never send in food items with nuts** in due to severe allergy issues. If nut treats are sent in, Teacher will send back home at the end of the day.
- All students may wear dress-up clothes to school on their birthday if they wish (modesty & cultural sensitivities must be considered).
- If your child has his/her birthday during a holiday, they may come in dress-up clothes & celebrate their birthday on another day (please write a Planner note accordingly).
- If a parent sends birthday treats to only a select group, the treat will be sent back home at the end of the day.

Junior (FS1-Y2)

- Only FS have class birthday parties. If you want to send in edible treats, please only send healthy fruit baskets/fruit treats (no cake, sweets, chocolates, fizzy drinks, or other junk food).
- FS family may attend their child's birthday party in class.
- **Birthday parties** for FS students finishing at 30 minutes before end-of-day only.
- FS birthday parties must be **booked with the class teacher at least one working day before** the party. Parent to email or write a Planner note.

Primary (Y3-6) & Secondary (Y7-13)

• Teaching time should not be disrupted, so if the fruit basket/fruit snack arrives after Break time, it will be distributed during the last 20 minutes of the school day.

Blooms Taxonomy of Higher Order Thinking Skills

Learning & thinking are so much more than just memorising facts. Blooms identified **6 levels** of higher order thinking, which we aim to reinforce through lesson activities, questioning, tasks & Home-Learning:

Working towa	rds expected level	Working at ex	pected level	Working at greater depth		
➤ 1. Knowledge ➤ 2. Comprehension		➤ 3. Application	4. Analysis	> 5. Evaluation	➤ 6 Creating	

Books & Resources

- Books & basic stationary items are available from the school bookstore.
- Our textbooks are British curriculum-specific, though some are printed in-house.
- Students need to **cover & label their books** (plain paper or sticky-backed plastic is recommended).
- Grafitti of any kind is not allowed.
- Primary-Secondary students are encouraged to have a **locker** to store their books in, to reduce the weight of their daily bag.
- Supporting the Environmental; plastic bags are being phased out across the Emirates & must be charged for. When purchasing books from the Bookstore, to avoid bag charges, we recommend that you bring your own recycled bags.

Bus Transport

Bright Bust Transport (BBT) school buses are available to pick and drop students to/from their homes (or as arranged with BBT) on *certain* routes. Meet the BBT Customer Care Executive for details of available routes, cost & timings.

- Bus locations are reviewed at the start of each year, so before enrollment, do please check whether the pickup/drop-off location that you need is available. School fees (including the Seat Booking & re-enrollment fee) will not be refunded due to transport issues.
- If you require a temporary change of home-time transport arrangement on any day, please email your instructions in the morning to the Class Teacher/Form Tutor & contact Reception for the below form at least one hour before home time.
- To avoid misunderstandings, changes to arrangements will not be made over the phone.

1	AS.	v	VSS	Student Early Exit Pass		ass	Dat	e:	Time:		
	NO	Stude	nt nam	ie:				ID:		Updated 30/6/	
	Parent/Guardian has submitted written (hardcopy/email) approval for the following temporary change to					ary change to					
exit	Leaving Transpor	by Own	Own Leaving with an adult other Taxi than parent/guardian.			Taxi		Bus change to #:		Send home by Early Bus	
Pick	Pick-up adult EID:										
Reas	Reason for leaving early:										
F	Approval signed:										
Pare	ent:	R	Reception	on:	Clinic (in case of Clinic Exit):		BT CCE uly)	(Bus ş	SLT:		Teacher:

- **Pick-up time**; students must be at their pick-up point on time as Drivers will **wait for only one minute**.
- **Drop off time**; parents/approved guardians of FS1-Y4 must meet their child at the drop-off point on time. Drivers will **wait only one minute** & then will return the child to school.
- Please note that Bus Fees/bus refunds are out of school hands & subject to change.

- Parents wishing their Y5+ children to be dropped off at the drop-off point alone should sign an consent form (with BBT CCE).
- Carrying the school ID card for the bus is compulsory for safety reasons, once issued. If the child does not produce the ID card we will take the following action; 1) Verbal warning, 2) Written Planner note, 3) Phone call to parents, 4) Incident Report with lost Behaviour Points, 5) Exluded from boarding the bus.
- BBT charges school for the use of buses for trips, competitions, matches & extra activities. These charges will be included in trip charges.

Contact BBT:

BBT Bus Transport Customer Care	Mr. Thomas Rajan	055 2378382
Executive (BBT CCE)		thomas@bbt.ae
		800 STSS (7877)

Bus Fees (all fees subject to change)

		Annual Fee	TRANSPORT FEE PER TERM - 2020-2021			
Sl.No.	Area / Route	(AED)	Term 1 (Sept - Dec)	Term 2 (Jan - Mar)	Term 3 (Apr - June)	
1	Muwaileh (School Zone)	4,300	1,720	1,290	1,290	
2	Other areas in Sharjah	4,750	1,900	1,425	1,425	
3	Ajman / Emirates City Ajman	5,250	2,100	1,575	1,575	
4	Dubai - Al Qusais / Muhaisnah 4	5,250	2,100	1,575	1,575	
4	Dubai - Mirdif / Al Warqa'a	5,800	2,320	1,740	1,740	

Home-Time Bus Policy

Boarding the bus late delays drop-off times for all students, which is unfair on others. Please note following process for late boarders:

- 1. Teachers will release children on time at home time as per their staggered, SLT-given timing.
- 2. Bus students must go directly to the bus (or quickly via the washroom) & board. They will not be allowed off again.
- 3. Bus gates will close 10 minutes after dispersal bell.
- 4. One designated Bus will honk horn 3 times for a 2-minute 'board the bus' warning.
- 5. Bus doors close after a further 5 minutes. Boarding will not be allowed after this.
- 6. Children trying to board 15 minutes after the dispersal bell will get one warning (Driver/Conductor will inform parents that their child came late, which causes unacceptable delay to others, so will lead to missing the bus next time), then next time they will not be allowed to board the bus & will have to be collected by a parent.
- 7. Buses leave promptly.

Bus Code of Conduct

Safety on the bus is essential. Dangerous behaviour is	not acceptable due t	o safety considerations	. We must be
safe & sensible at all times:			
Our 3 Bus Rules; 1) Sit Safely (seatbelt, if available)	2) Quiet please	3) Manners	

General Bus Safety Rules:

- Stay seated safely (with seatbelt on, if available)
- Follow directions given by WSS staff
- Talk/play music quietly
- FS1-Y5 students must be **met at the drop-off point by a designated adult with an ID** card. If no one is there to pick-up, **child will be taken back to school for parent pick-up**.
- Bring ID card each day

Being Safe & Sensible Behaviour on the Bus Means:

- I behave sensibly so as not to distract the driver.
- I stay sat down in our place with our seat belt on while the bus is moving.
- I never throw items inside, or out of the bus.
- I talk quietly, using polite, respectful language to all.
- I am kind to others no bullying or fighting.
- My litter goes in the bin, or stays in my bag.
- I take care of the bus so there is no damage to the bus.
- I am sensitive to others' needs for space and quiet.
- I am punctual, so the bus arrives at school, & leaves school, on time.
- I bring my bus ID. card daily.
- For health, safety and hygiene reasons, eating on the bus is not permitted.

WSS Stepped Approach	WSS Stepped Approach to Bus Behavior Management			
Example of Behavior	Action by WSS Staff			
For safety-related	1. Verbal warning by Conductor/Driver			
behavioural issues:	2. Behaviour Record Log: WSS bus Conductor will record incidents in the Bus			
	Behaviour Log.			
Behaviour that is not safe	3. Student Planner; Conductor may write Planner notes or make calls to inform			
or sensible; troubling or	Parents of any safety/behaviour issue for their support & follow-up.			
being disrespectful to	4. Incident Slips ; Serious or repeated incidents will be forwarded to BBT CCE for			
others, moving around out	follow-up. These are filed in the student's Portfolio			
of his/her place, not	5. Repeated or serious safety-related behaviour issues will result in a Temporary			
listening to the Conductor,	Bus Ban, then Term Bus Ban, then Permanent Bus Ban.			
distracting the driver,	6. Fighting or abuse of any other person on the bus will lead to immediate bus			
potentially dangerous for	suspension.			
self or others.	7. Verbal or physical abuse of staff or other children by parents is not allowed.			
	8. It is strictly not allowed for parents to confront any other person's child, or			
	to climb aboard the bus to confront staff or students.			

Calendar

The following School calendar dates are subject to SPEA change (please note that Term assessments usually run during the last 2 weeks of each Term (TBC):

مدة الإجازة / Duration of vacation	إلى / To	من / From	البيان / Statement	
	Term 1	فصل الدراسي الأول-	ال	
		2022/08/29	بدء دوام الطلبة / First Day of School	
يومان	2022/10/27	2022/10/26	إجازة /Break	2
3 Weeks / أسابيع	2022/12/29	2022/12/12	إجازة الشتاء / Winter Break	022
	Term 2	فصل الدراسي الثاني-	ال	2022/2023
		2023/01/02	استئناف دوام الطلبة/ School Return	
يومان	2023/2/16	2023/2/15	إجازة Break	الدراسي
2 Weeks / أسابيع /	2023/04/6	2023/03/27	إجازة الربيع للطلبة / Spring Break	<u>L</u>
	Term 3	بصل الدرامي الثالث-	네	العام
		2023/04/10	استئناف دوام الطلبة / School Return	
يوم واحد		2023/4/19	إجازة /Break	
		2023/06/29	نهاية دوام الطلبة / Last day for school	
First day of Academic Year 2023-2	2024	2023/08/28	بدء العام الدراسي 2024/2023	

Academic Year 2023-2024	Date
The start of the Academic Year	28-8-2023
Beginning of winter break	18-12-2023
Return from winter break	02-1-2024
Beginning of spring break	01-04-2024
Return from spring break	15-04-2024
End of the Academic Year	04-07-2024
Academic Year 2024-2025	Date
The start of the Academic Year	26-08-2024
Beginning of winter break	23-12-2024
Return from winter break	06-01-2025
Beginning of spring break	24-03-2025
Return from spring break	07-04-2025
End of the Academic Year	03-07-2025
Academic Year 2025-2026	Date
The start of the Academic Year	25-08-2025
Beginning of winter break	22-12-2025
Return from winter break	05-01-2026
Beginning of spring break	23-03-2026
Return from spring break	30-03-2026
End of the Academic Year	02-07-2026

Canteen/Snacks

- A small canteen is available for Primary-Secondary students (during non-COVID times).
- The canteen offers a range of snacks for breakfast & Break times. Students may visit the canteen as per their

schedule.

- A healthy packed lunch (no junk food) is required for all Junior students as they do not use the Canteen.
- Water is available all day, but all **students need to bring a reuseable water bottle daily**, as there are **no cups available**.

$\sqrt{\odot}$ Suggestions for healthy snacks:	X ⊗ For health & safety reasons, please do not send :
-Fresh fruits and vegetables in bite size pieces	*Glass bottles/containers
-Pasta & other salads	*Chewing gum
-Sandwiches (eg. cheese & salad in brown bread (avoid meat,	*Nuts (some children suffer with dangerous, severe allergies)
fish, eggs or dairy products unless you are sure the ice	*Hyper-making junk food such as chips, biscuits, fizzy
pack will stay cold to keep the food fresh)	drinks, cake, sweets, chocolate, fatty foods and foods high in
-Dried & fresh fruit	sugar &/or artificial additives/preservatives.
-Yogurt, milk and fruit juice	*Please note that for health & safety reasons, these items
-Fruit & oat bars	will be sent home if brought to school.

Carpark Use & Safety

- WSS has a parent/visitor carpark.
- Gates open in the morning from 6am & close at 4:30pm on regular schoool days (usually 8am-2pm during holidays).
- Use of the school carpark is subject to availability of space & following safe parking & driving rules.

Charity

As per MOE/SPEA approval, we may have fund-raising events for charity to support MOE/SPEA-approved initiatives (such as for the 'Red Crescent'). School charity collections for money may only be done with Authority approval.

Class Transfers (Class Change)

- Class & teacher allocation are done considering the best interest of all our students to ensure that our **classes** are balanced (numbers, Arab Regular/Special for Arabic lesson timetabling, male/female, SEND Students of Determination, etc).
- Parent requests for Class transfer will always be considered & follow our review process, but may not necessarily be possible due to balance of classes, or for social/academic concerns.
- Should you feel a change of class is required please note the following process:
 - 1. Parent meets the PRE & completes a Class Transfer request form (see below).
 - 2. PRE forwards the Class Transfer form to the concerned staff to check for seat availability, class balance & social/academic requirements.
 - 3. Concerned staff return the form to PRE, who informs parent what is possible.
 - 4. This process takes 1-2 weeks. Immediate transfers are not possible.

ws av		Parent	Request for	Class Transfer		Date: Updated 30/6/22	
Student name:				ID:	Currer	nt Class:	
Requesting a m	iove to:	Reason (\):				
_		So	ocial issues with classmates				
		Tw	win sibling in another Class				
		Sh	aring LSA				
		Oti	ner:				
Parent sign:			Contact:				

For WSS Admin:

	Class Transfer Approval									
Parent completes form with PRE, who then forwards it to the next concerned staff. Form is completed in order. Form is returned to <u>PRE ance</u> all concerned staff have approved, or as soon as any one party does not approve, whichever is soonest.										
#	To Action	Date form given	Action	Appro- Yes	ved (√) No	Reason	Comments:			
1	PRE		Parent completes Transfer Request Form Passes completed form to Registrar							
2	Registrar		I) Checks class numbers & evailable seats. If no, returns form to PRE. If yes, passes to SLT				Child could be moved to (specify all appropriate classes):			
3	Section SLT		I) Checks with TL & Class Teacher if the change is appropriate (social/academic reasons & class balance) If no, returns form to PRE. If yes, passes form to VP				Child could be moved to (specify all appropriate classes):			
4	VP		Checks System timetable requirements (Arabic Regular/Special etc.) Returns form to PRE				Child could be moved to (specify all appropriate classes):			
5	PRE		Call parent & inform them of the docision & start date (if any)		informe		•			

Code of Conduct (see also Behaviour Policy)

		WSS Code of Conduct	
potenti	ial, and to	every individual and group at WSS to feel safe, have opportunities to fulfill have a peaceful, dignified existence, without their learning or person being s. Therefore, I must model our Code of Conduct:	
Fab. 5		This means:	My Character Traits, attributes & behaviours.
	e do ir best	 I am hardworking. I am ready for lessons & assessments, with HW, revision, classwork & projects completed on time, having the necessary books, Planner & materials I am punctual; I arrive to school & class on time I wear smart, correct uniform to school I clear-up after lessons, snack and Break 	 Grattitude Grit Bravery Resilience Respect Optimism
	espect hers	 I respect others' right to a peaceful, dignified existence; making sure that my words and actions do not hurt, disturb or offend others. I am Tolerant. I value, respect & accept others' differences I avoid shouting, sarcasm, teasing, insults, swearing and offensive language. I respect authority, the rights & property of others. I am honest & trustworthy. I do not take things that don't belong to me. 	HonestyKindness
	e sten to arn	 I follow staff directions promptly I listen when the teacher is talking. I listen politely to classmates 	FocusCuriosity
4 W	Ve are afe and ansible	 I am accountable, reliable and responsible for my choices & actions I make sensible choices considering my own & others' safety & learning I move in an orderly way & walk safely in corridors I put my rubbish in a bin to keep my classrooms & school clean & healthy I use the washroom responsibly 	
	e work gether	 I support our school motto 'Excellence Through Teamwork; Success For All' I co-operative with staff, students and parents to improve my own and others' learning I negotiate to problem-solve with helpful words, not anger, fists or feet I am polite, courteous, considerate and helpful 	Tolerance

Commendation Certificates

• These are awarded to students who have excelled in various areas of school life (academic/social), have demonstrated community service, or contributed to school/team/class initiatives/development.

I work positively with others in groups, pairs & teams.

• Parents, please feel free to share achievement/success stories & pictures with the Principal for publishing in the weekly school Newsletters. We love to celebrate success!

Communication

Effective home-school communication is key to our children's success. We generally use email (you will be given

the teachers' work email), system access & SMS. Communication methods include Techer emails, the Parent Handbook, weekly Newsletters, Coffee Mornings, your online portal, Curriculum Letters, and other email/SMS communication as required.

- Please keep school informed of your correct contacts to ensure we can communicate in case of emergency or as required.
- Most communication will be online, so please keep us updated with your current email. It would be very
 inconvenient for parents if critical deadlines were missed due to wrong email on the system (such as reenrolment).
- Please note that staff will respond to communication within 2 working days. Staff may not be free to access work emails during the weekends & holidays, so please communicate on working days.
- Please check your email Inbox & Weekly School Newsletters weekly.
- Newsletters include important Diary Dates & policies, so please read them carefully each week to keep yourself updated.
- Staff personal mobile numbers will not be given out.

Complaints & Concerns

Our team are dedicated professionals, & we hope that you enjoy a positive relationship with the WSS family. However, if there is any misunderstanding or concern, please note:

- Communication between home-school should always be in line with our Code of Conduct, based on mutual respect. Any form of abuse to staff (directly, on Social Media, or to a third person, written or verbal), including insults, defamation of character, shouting, bad language etc. is unacceptable & will lead to disciplinary action.
- If you have any complaints about a WSS staff member, please bring them to the school management for our follow-up.
- You are most welcome to **meet the PRE** or contact us if you have any query, concern or issue. Please follow the following pathway, as appropriate to the case:

nmunication Route	Comments
ent-School & School-Parent	
Planner note/email to/from Feacher/Parent	 Concerns/Appreciation communication may be related to achievement, attendance, behaviour, books & learning materials, bullying, classwork, effort, HL, illness/health, progress, uniform, punctuality, safeguarding/wellbeing, any other issues. Response to any parent email/Planner note/Reception or PRE message within 48 hours Parents must inform school immediately of any COVID Positive or Close Contact case for both child & immediate family
PRE, HEAD OF INCLUSION/GC, Parent or Feacher arranges a face-to-face or online virtual meeting SAR (Social Academic Report) sent home by school Incident Report/SAR/On Report sent home by school Warning Letter sent home	
Feam Leader (TL)	 The childs Team Leader may call/email parents (or parent may communicat with the TL) to discuss concern &/or arrange a meeting. An Incident Report, SAR or Warning Letter may be sent home by SLT or MLT
	Č

5	SLT	•	Parents/SLT may call a meeting where the concern has gone beyond the scope of
			the class teacher or MLT.
		•	An Incident Report may be sent home to inform you of any serious incident or
			concern.
		•	A Warning Letter may be sent home (for serious issues such as a fight,
			Safeguarding incident, failure to inform the Clinic immediately in a COVID
			Positive of Close Contact Case, sending the child to school with any COVID
			symptom , or ongoing bullying, SLT may become involved immediately).

Computers → IT Devices

IT is an important & daily part of our children's lives. The school promotes IT literacy to support development of student ICT skills & to improve teaching & learning. All Primary-Secondary students are required to bring a personal BYOD device to school.

- Primary-Secondary students need to bring a Laptop or other accessible device to school as per Teacher information, plus have access to the internet & printer at home for accessing learning resources, HL, Reports, Projects, Research, Virtual Meetings, communication, Newsletters etc.
- The BYOD (Bring Your Own Device) programme is subject to parents signing a contract to promote safe, responsible IT usage. IT lessons develop IT literacy & Digital Citizenship, & students may be given IT-based projects & research as part of their learning in other subjects.
- Please only send in a laptop or other electronic device to school if requested by the teacher.
- Electronic items are sent in entirely at your own risk. WSS accepts no responsibility for their loss, theft or damage.
- Misuse/inappropriate use of IT is a serious disciplinary issue.

Curriculum

- We follow the English (British) National Curriculum.
- We aim to meet the individual learning needs of each student.
- We aim to ensure that students are able to be **independent**, **self-confident**, **inquisitive & life-long learners**, with the skills & attitude to meet the challenges of a fast-changing environment in a global context. Students are encouraged to engage and work **effectively** with others.
- Learning needs are identified and learning organised so that it is **meaningful** for the students. Students are **supported** in their learning and to take on **responsibility** for their own learning.
- Learning is strongly influenced by the **quality of the relationships** & teamwork between students, home and teachers.

Arabic & Islamic Studies

- Arabic, Islamic Studies, Moral Education (ME) and Social Studies curriculum are aligned to Ministry requirements.
- An Arab passport holder must study Arabic for Arabs.
- A Muslim student must take Islamic Studies.
- Non-Muslim students are taught PSHE rather than Islamic Studies.

THE CURRICULUM (English National Curriculum)

Early Years:

The English Early Years (EYFS) Curriculum covers **7 main areas of learning**:

1	Personal, Social & Emotional Learning	5	Literacy
2	Understanding the World	6	Mathematics
3	Communication & Language	7	Expressive Arts & Design
4	Physical Development		

We facilitate our students on their journey of learning in the **7 Areas of Development** through engagement, exploration and by stimulating their creativity. We provide a sound foundation of the four skills of language; speaking, listening, writing, and reading. We emphasize that students develop these skills in English and Arabic (Y1) at their own pace and progress to reach age-appropriate achievement targets. We have a well-structured & well-paced reading programme, involving knowledge and understanding of phonics and sight words. Number Sense is developed through teaching pre-number concepts and with focus on a hands-on experience. Science and awareness of the environment are developed by experiential learning, with educational trips to reinforce these concepts.

Year 1: The main course books for core subjects are chosen from International/UK Publications (with some school workbooks to supplement). Curriculum planning ensures continuity and progression of concepts and skills in each subject throughout the school. Projects, group games, & multimedia are used extensively to enrich the teaching and learning experience in class. School publications are printed to support the practice and reinforcement of topics like spelling, mental maths, lab. skills, etc. Students will learn cursive handwriting through a pattern writing of curves and joints pattern, progressively introduced in every grade. Students weak in English may be required to attend the English Language Learner's (ELL) Programme for additional support.

Junior & Primary Sections; Key Stage 1 (Year 1-2) & Key Stage 2 (Y2-Y6)

The learning process in the Junior & Primary Sections is child-centred, experiential, and applications-orientated. Establishing foundation and consolidating learning is stressed in an environment that is caring, practical, related to real life, nurturing and enjoyable.

Secondary Section; Key Stage 3 (Y7-9) & Key Stage 4 (Y10-11)

KS3 programme consolidates and reinforces the educational foundations established in the Junior & Primary Sections. The learning process focuses on individualised student needs and extending academic expectations. Students are encouraged to take greater responsibility for their learning, working with increasing independence & confidence. Students in Y11 take UK IGCSE examinations.

Key Stage 5 (Y12-13, Sixth Form)

- Sixth Form is an 'A/S' & 'A' Level programme, external UK examination board (such as the Cambridge Board).
- To join our Sixth Form programme, students must achieve 5 IGCSE exam passes (A*-C Grade) including a B Grade in the subjects they wish to study at A/S & 'A' Level.
- Failing to meet the below criteria will mean the student is unable to be promoted to the following Grade.

Ministerial Resolution No. (199) of year 2019 will be applied starting from academic year 2021-2022:

	Curriculum	The requirements and conditions for completing the secondary school stage in foreign curricula based on						
		ministerial resolution No. (199) of year 2019						
	British	The student will pass five (5) subjects in the The student must pass two subjects in the (GCE Advance)						
Г	To be	ordinary level (LEVEL GCSE or IGCSE)	Subsidiary) or one subject in (Advanced Level)					
	promoted	with one of the following grades: (A * A.B.C.D. E)	with one of the following pass scores: (A *, A, B, C, D)	10+11+12				
	into Y12	or (3.4.5.6.7.8.9)	_	1	П			
	l		The subjects of Islanine Education and Thable are not	To Pass				
			included in both levels.	Y13	Ш			

Ministerial Resolution No. (883) of year 2019 will be applied starting from academic year 2022-2023:

Curriculum	The requirements and conditions for completing the secondary school stage in foreign curricula base on ministerial resolution No. (883) for year 2019					
To be promoted into G11	The student must pass five (5) subjects in the ordinary level (LEVEL GCSE or IGCSE) with one of the following grades: (A * A.B.C.D) or (3.4.5.6.7.8.9) provided that they include the following subjects: Mathematics A subject of science (physics, chemistry. Biology (or dual science subject) **General track only** English language or English literature.	10	11	12		
To Pass G12/Y13	The student must pass two subjects of (GCE Advanced level) with one of the following pass scores: A *, A, B, C, D) The subjects of Islamic Education and Arabic are not included in both levels.					

We also offer **Arabic** for Arabs, Arabic for Non-Arabs, **& Islamic Studies** (for Muslim st.) for Arabs & non-Arabs, Social Studies (for Arabs & non-Arabs), plus MOE Moral Education (ME).

Damage to School/Personal Property

Wilful or negligent damage to school, bus or others' personal property by any student, parent or visitor is unacceptable & will be charged.

Documents & Photocopying

- If you require any individual document from school, other than online Reports or emailed learning material, there is an admin. charge of **AED21/-** (including VAT @ 5%) **per document**, payable at the Cashier. This charge would apply to such documents as transcripts, recommendation letters & Bonafide Student letters etc.
- The first, original system fee receipt is printed for free, but any reprint would cost **AED1.25 per sheet** (as per photocopy charges).
- If you need to submit important/original Registration documents to school, please submit them directly to the Registrar & get her to sign for them. To avoid documents being misplaced, please avoid giving precious documents to anyone else to forward for you (such as a Teacher, Reception, or sending in with your young child, as School is not responsible for lost documents).

Drop-off & Pick-up Policy

- After 8am all parents/visitors must report to Reception & not go inside school, as this disrupts teaching & learning, & raises safety & security concerns. After 8am, there should be no parents/visitors inside school (except for Junior pick-up).
- Please report to Reception for a Parent Pass to attend any special assembly or programme inside school.

- The school gate opens at 6am.
- Students arriving from 6-7:20am wait in the front forecourts with WSS staff supervision. Students must wait quietly & safely. Running about in the Forecourts is dangerous (very hard surface) & not allowed.
- The school doors open at 7:20am.
- 7:20-7:45am; after the first week of school, only Junior parents may drop off their child at the class.
- At 7:45am the East & West Lobby Doors will be locked, so late children need to enter by the main Reception door & sign in 'Late' at Reception.
- After 7:45am, Junior students will be escorted to class by WSS staff.
- Being repeatedly late is a discipline issue.

Early Pick-up/Early EXIT Pass & Home Time

Missing learning time affects students' achievement & grades, so we discourage parents from taking their children out of school early. However, if you have some emergency please:

- **1.** Report to Reception for an Early Exit Pass (see below) at least **1 hour before normal finish time**.
- 2. Complete a 'Early Exit Pass' & wait in Reception
- 3. The receptionist will have your child brought to Reception.
- 4. On exiting school, parent will give Security Guard the slip to allow child to leave.
- It is not allowed for parents to go directly to class to take your child.
- Late requests for Early Exit Passes cannot be accommodated as the Support Staff are not available to go to classes as they leave for Bus duty.

V	NS	WSS Student Early Exit Pass Student name:							e: ID:	Time: Format updated 22/5/23 Class:		
									ъ.		, idss.	
Parent/Guardian has emailed approval for the following temporary change to exit time/transport												
arra	🛰	ements: eaving by Own Leaving with an adult other ansport than parent/guardian.					Taxi		Bus change to #:		Send home by Early Bus	
Pick	-up adult	EID:										
Reason for leaving early:												
Approval signed:												
Pare	nt:	F	Reception	on:	Clinic (in case of Clinic Exit):		BT CCE	(Bus <u>s</u>	t SLT:		Teacher:	

ov.	WSS Student Exit Pass			nat updated: 30/8/22		
Validity of Exi	t Pass (dates):					
From:	From: To:					
Approval	& Disclaimer for my cl	ild/ren to lea	ve WSS school		Child ma	
	t end of the school day				ı	one (with
accompan	•				or without siblings)? (√)	
accompan	,g.				Alone	Only
						with
Student nan		ID:	Class			siblings
Student nan	ie:	ш:	Class.			
Student nan	ne:	ID:	Class			
Statell limit.						
Student name: ID: Class:						
 I give permission for my child/ren, as named above, to exit the school premises without parent or other approved adult accompanying, at the end of the school day ('end of day' as defined by school management) on any school day during the agreed time frame mentioned above. I understand that WSS or any of its staff will not be held liable or responsible in any way for the safeguarding, wellbeing, security or behaviour of my child/ren outside school premises in relation to this arrangement. I accept full responsibility for allowing my child/ren to leave school at the end of the day without an approved adult accompanying. 						
Father name:		Signed:	Signed: Date:			
Mother name	Mother name: Signed: Date:					

Father Contact:

Mother Contact:

Own Transport (Parent Drop-Off and Pick-Up)				
Morning	Afternoon	Comments		
The School Gate opens at 6am. No students, parents or visitors are allowed onsite before this time. Unaccompanied students should not be left outside	If you require to pick up any student during the school day please report to Reception and get an Early Exit	Parking for parents & staff is available in the Visitor Car Park.		
the gates before 6am, as the school is not open & does not have supervisors at this time, which is a Health & Safety risk.	Pass for your child at least one hour before the end of your child's school day.	It is illegal to park across & block the		
After the school gate opens students are allowed onsite, but must wait quietly outside their respective entrance (All <u>Juniors & Y3-13 Girls in West Forecourt, Y3-13 boys in East Forecourt</u>).	A member of staff will then go and get your child from class for you. Please be patient as this will take a few minutes, especially at	emergency exit gates since access is required for emergency vehicles at all times; please park		
The West and East Lobby doors open at 7.20am to allow students to enter the building.	busy times. An Early Exit Pass is available up to one hour before home time	in the visitor carpark or away from the school gates.		
Parents wishing to come onsite must wear their Parent ID & lanyard & have a Green Al Hosn Pass.	(12pm/2pm) after this time pick up will have to occur at the usual home time. (i.e. 1/3pm).	PARENTS ARE REQUESTED TO DROP OFF AND		
Only Junior parents wearing their ID may enter the school building to drop children to class. Other parents please report to Reception for assistance.		PICK UP CHILDREN PUNCTUALLY		
All parents coming to school after 7:45am please report to Reception for assistance.		FOR HEALTH & SAFETY REASONS. NO STUDENTS		
If you require any temporary change to normal pick- up/drop-off arrangements, please email your instructions in the morning to the Class Teacher/Form Tutor. To avoid dangerous misunderstandings, changes to arrangements will not be made over the phone.	• If you require any temporary change to normal pick-up/dropoff arrangements, please email your instructions in the morning to the Class Teacher/Form Tutor. To avoid dangerous misunderstandings, changes to arrangements will not be made over the phone.	ARE ALLOWED UNDER ANY CIRCUMSTANCES, TO LEAVE SITE IF UNACCOMPANIED , except students with pre-signed parent approval		

	7:20am-8am:	FS at early home time:	
Junior	Junior parents may escort their children to their classroom through West Lobby doors from 7.20am, entering and leaving via the West Lobby Doors with their lanyard ID. No parents are allowed to enter Primary or Secondary Sections of the school. Please leave school ASAP to maintain Social Distancing & so that teaching can start on time. All students that arrive on site after 7:45am must enter the school via Reception where they are signed in as 'late'. It is very important that all students arrive for registration by 7.20am. The first lesson is the most important of the day as it sets up the day's learning. All late Junior students must be left at the internal Reception door so Staff can take them to class. No parents are allowed to take students to class after 7:45am Parents may wait here until students are collected and taken to class. To avoid separation anxiety, say goodbye quickly and move out of sight as soon as possible. The longer you linger the more upsetting saying good bye can be. LEAVE YOUR CHILD AS SOON AS POSSIBLE AND GET OUT OF SIGHT QUICKLY, as this allows your child to settle quicker.	FS parents enter the FS corridors via the West Lobby Doors subject to showing their yellow lanyard ID card. Doors will open 15 mins. prior to home time & close 15 mins. after. FS parents are not allowed into the school before this time. You are welcome to wait in Reception. Once the children are collected, parents must take them directly off site through the West Lobby Doors as lesson are continuing elsewhere in the school. Parents are not permitted to visit or wander around any other part of the school. Any parents of Junior children using the paid Babysitting service can enter via Reception until end of the late school day. After this time, parents can enter via the West Lobby doors only.	
Y3-13	Parents may stay with their children outside the designated entry (West Lobby for Girls or East Lobby for Boys) Forecourt doors until the students are allowed into school at 7.20am, if they wish. Once the school doors are open there is no admittance for Y3-13 parents into school (for Health & Safety reasons). If you need to meet a teacher, please report to Reception for assistance. Reception will deliver items and messages to the classroom. Ideally, parent messages should be written in student Planners or emailed directly to the concerned staff.	At end of late school day: All students should be collected from either the West Forecourt (Y3-13 Girls) or East Forecourt (Y3-13 Boys) areas ONLY. Please do not arrange for either you or your driver to collect them from anywhere else (the Carpark is out of bounds to unaccompanied students) At end of late school day students must wait quietly in their allocated area (students are not to enter Reception, school building, other Forecourt, or leave the school grounds unaccompanied by the designated adult).	

Bus Transport Arrangements				
	Morning	Afternoon		
The bus bay west of the school is designated for WSS		If you require to pick-up any bus student from school (i.e. you		
Buses. The bus gates are not for staff or visitor entry .		do not require your child to go home on the bus that day)		
If the buses arrive before 7:20am the students remain		please inform teacher by Planner note/email that morning		
seate	ed on the bus in their designated seat until 7.20am.	& apply to Reception for an Early Exit Pass by latest one		
At 7	:20am students leave the bus and enter the school	hour before home time. A member of staff will then go and		
via t	heir designated entry point (West Lobby for	get your child from class for you. Please be patient as this will		
Jun	ors & Girls and East Lobby for Y3-13 boys).	take a few minutes, especially at busy times.		
	Conductors/Nannies will escort FS students to	FS1-Y1 bus children are collected by their bus Conductors at		
	their classrooms.	home time and escorted to their bus.		
		Once they are seated in their correct seat and have their seat		
S		belts fastened, the bus will leave.		
—		The BBT CCE will inform the conductor if a parent has taken		
		an Early Exit Pass & collected a child that would normally use		
		school transport.		
	Y2-4 students are escorted to the bus by their class	The BBT CCE must inform the conductor if a parent has taken		
	teacher a few minutes before Secondary students	an Early Exit Pass & collected a child that would normally use		
	are released from class.	school transport.		
		At home time bus students must make their way immediately		
	Y5-13 students once released by their teacher	to their bus, scan their ID card & sit quietly in their place.		
13	must make their own way immediately to the bus.	Arriving late or refusing to cooperate with staff is		
Y2-13		unacceptable & will lead to disciplinary action (this may		
>		include not being allowed to board the bus, Warning		
		Letters, & long-term suspension from using the bus. Any		
		fighting will lead to automatic bus suspension.)		
		Once students are seated safely in their designated seat and		
		have their seat belts fastened, the bus will leave.		

English

Although all languages are respected & valued, WSS is an English medium school. Lessons are delivered through the medium of the English language, except during Arabic, Social Studies (Arabs), Islamic & French lessons. Students are expected to speak English in all lessons, except during Arabic/French medium lessons/activities/assemblies.

External Examinations (See also Assessment)

- WSS is an accredited examination center for Cambride & EDEXCEL Boards.
- Students at WSS take **IGCSE**, **A/S** & 'A' Level examinations, plus benchmarking tests, such as CAT4. PISA, TIMSS, GL Progress Tests & other external tests are included in our assessment programme.
- All external international exams will be charged & must be paid for before any student is entered for the exam.

<u>Fees</u>

- Tuition fees are subject to SPEA approval & change without notice. As per MOE Bilo, school fees are due by latest the first day of each Term.
- First Term (September-December) fees need to be cleared before any student is admitted/assigned a class for a new academic year.
- Fee Defaulters are not eligible to receive any assessment results, Report, Teacher communication, TC or other document, or to re-enroll for the next academic year.
- We want to avoid embarassment, upset & inconvenience, so please clear fees on time. If you have a financial emergency & will be delayed paying T2 & T3 fees, do please contact the PRE or Principal early for a Payment Plan.
- Please do not give large amounts of money to your child to bring to school as it may get misplaced. Any

loss would **not be school's responsibility**. It is safer to use the online portal for fee payment, or meet the cashier.

Please see below for this year's Fee Structure. However, the Fee Structure is subject to MOE-approved change. Even if fees were paid in advance, any fee rise would be applicable for that academic year.



WSS Fee Structure Academic Year 2022-2023









Please note:

- Opamea 0//12
- All fees are subject to Authority approval & change without notice.
- In case of any Authority-approved revision in fee structure, the difference will be payable, backdated as per Authority approval.
- The seat Booking fee is non-refundable for any reason, but deductible against first Term fees.
- School fees are due by latest the first day of each Term (as per MOE Bilo Article 52). First Term fees are due in full before any child is admitted.
- In case of pending fees, there would be no discussion on progress, achievement or results of any assessment (external or internal), & no official school document would be given.
- Please bring the Student school ID Number when paying at the School Fee counter (cash credit card or cheque).
- Cheques should be made out to 'GEMS WESTMINSTER SCHOOL SHARJAH'.
- An online Fee payment facility is available & highly recommended, once your child has been Registered. Thank you.

GEMS Westminster School, Sharjah Fee Structure						
Academic Year 2022-2023						
Year (Grade Equivalent)	Term 1	Term 2	Term 3 Annual		Re-enrollment Fee	
	Sept- Dec	Jan-Mar	Apr-Jun	TOTAL		
Nursery	5,040.00	3,780.00	3,780.00	12,600.00	600.00	
Reception (KG1)	5,040.00	3,780.00	3,780.00	12,600.00	600.00	
Year 1 (KG2)	5,040.00	3,780.00	3,780.00	12,600.00	600.00	
Year 2 (Grade 1)	5,880.00	4,410.00	4,410.00	14,700.00	700.00	
Year 3 (Grade 2)	5,880.00	4,410.00	4,410.00	14,700.00	700.00	
Year 4 (Grade 3)	5,880.00	4,410.00	4,410.00	14,700.00	700.00	
Year 5 (Grade 4)	5,880.00	4,410.00	4,410.00	14,700.00	700.00	
Year 6 (Grade 5)	5,880.00	4,410.00	4,410.00	14,700.00	700.00	
Year 7 (Grade 6)	5,880.00	4,410.00	4,410.00	14,700.00	700.00	
Year 8 (Grade 7)	6,720.00	5,040.00	5,040.00	16,800.00	800.00	
Year 9 (Grade 8)	6,720.00	5,040.00	5,040.00	16,800.00	800.00	
Year 10 (Grade 9)	7,560.00	5,670.00	5,670.00	18,900.00	900.00	
Year 11 (Grade 10)	8,400.00	6,300.00	6,300.00	21,000.00	1,000.00	
Year 12 (Grade 11)	8,840.00	6,630.00	6,630.00	22,100.00	1,000.00	
Year 13 (Grade 12)	9,680.00	7,260.00	7,260.00	24,200.00	1,000.00	

Contacts:

Registrar: Ms. Stephy Email: registrar_wss@gemsedu.com Landline: 00971 (0)6 5426323

School website: gemswestminsterschool-sharjah.com

Principal/CEO: Ms. Valerie Thompson Email: valerie.t_wss@gemsedu.com

Landline: 00971 (0)6 5426323

School website: gemswestminsterschool-sharjah.com

Fees Due on taking a Mid-Year TC (SPEA Circular 31/5/22):

- If the student attends for a period of two weeks or less, a month is calculated from the value of the school fees
- If the student attends for a period exceeding two weeks and a maximum of one month, the student will be counted two months of the school fees.
- If the student attends for more than a month, the value of the entire semester is calculated. - Refunded fees are calculated as of the date of the application officially submitted by the guardian regarding his desire not to continue his son/daughter in school, or the date of the student's discontinuation if
- Was ahead of the application date.

Re-enrollment Fee Due (SPEA Circular 31/5/22):

4.2. Charge fees in advance

4.2.1 The school may collect the registration fees form the new students or renew the registration of current students in the school for the following academic year within four (4) months prior to its start, for the purpose of reserving a seat for the learner, provided that it will be deducted later from the educational fees for that academic year, provided that this amount does not exceed (5%). Not exceeding (1,000) dirhams of the value of the approved educational fees

4 3 Fees refund

- **4.3.1.** The school is entitled to not refund the enrolment fees or the enrolment renewal fees (reserving a seat) in the event that the learner does not attend it, as specified in Paragraph (4.2.1)
- 4.3.2. If the learner does not attend school during the first week of the academic year, and his parent does not inform the school of this, the school may cancel the seat reservation and reserves the right not to refund the enrolment fees or enrolment renewal fees, and the learner shall lose the seat if there is no vacant seating in the school after that.

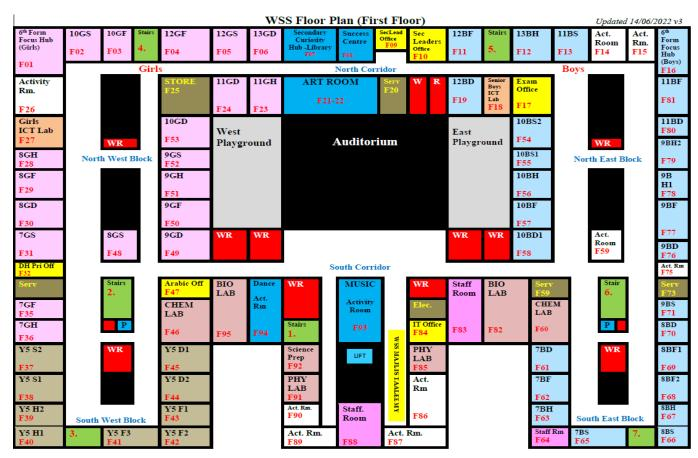
Fire & Other Safety Drills

- Fire & other safety drills are carried out each Term/Year to promote health & safety.
- On hearing the fire alarm bell, all staff, visitors & students must leave the building immediately, in a calm, orderly manner, proceeding to the pre-arranged assembly point (Basketball Court or Sports field).
- Fire escape routes are posted up in all classrooms, corridors & offices.

Floor Plans (WSS)



Main Entrance



Gate Timings

The school gate usually **opens at 6am** on school days (8am during holidays). **For health & safety concerns,** <u>never leave unaccompanied children outside the school gate before opening time</u>, as <u>traffic is very dangerous</u> & school is not responsible.

Gifts

Although there is no expectation of gifts, there may be times when you would like to show appreciation to your child's teachers. Gifts up to the value of \$100, such as flowers or chocolates etc. are appropriate, but staff are not allowed to accept anything more expensive. Appreciation emails & cards are also very encouraging & motivating for teachers! Thank you.

Glasses

It is highly recommended to only use plastic lenses in children's eye glasses in case of breakage.

<u>Hair</u>

In school, students' long hair (past shoulder length) should be **tied back with school uniform clips & ties**. This keeps the hair out of the eyes & helps reduce the risk of Lice infection.

Head Lice

As in all schools, at times we discover cases of head lice, which are extremely contagious. Please note:

- The Clinic will do Termly hair checks (& as required).
- If lice or nits (eggs) are found, the student will stay in the Clinic, & parents will be called to take the child home. An information letter will be shared with tips about clearing them up (special shampoo & daily combing with a special comb & conditioner to remove all lice & nits).
- Children found with head lice/nits will be asked remain at home until clear, as lice spread very quickly through school.
- Before the child is admitted to class the Clinic must check the child is free from lice & nits, then gives a Class Admit slip. Students found to have lice/nits will be unable to rejoin class until completely clear.
- A bus **student found to have lice or nits will not be sent home by bus**. For others' health & safety, the parent will be asked to collect the child from school.

Holy Quran

- At each Assembly & event, a student will read a passage from the Holy Quran.
- All children & staff treat the Quran & Quran Recitation with respect.
- There must be no clapping after the Quran recitation.
- WSS holds an annual, inter-school Quran Recitation Competition.

Home-Learning (HL) (Homework)

Teachers will assign HL according to the scheme of work and students' needs, which includes a balance of reading, revision and writing. Only revision HL is assigned during revision/test/exams days.

Most HL is optional (though highly recommended). However, some is assessed as part of the Term's Continuous Assessment Report Grade, so if your child could not complete his/her compulsory HL, please write a note to the teacher in the Planner explaining the reason, so that the teacher can follow-up.

ws		WSS Home Learning (HL/Homework) Policy								Updated: 15/12/17							
Policy area:		Ju	nior Section		Primary Section			Secondary Section									
What is the purpose of HL?	topi	reinforce/revise an ic/concept	-	-	Reinforce/revise and gain better understanding of a topic/ concept			the a	To make the students to practice/know more about the application of the learned concept								
Is HL required?	Yes, fortnightly focusing on the topics the students may be struggling with. Also additional HL using online resources like Active Learning.			may resou	be strugglis urces such a	ng with. Ad is Educatio i	ditional HL 1 n City.	tudent/students using online	Yes,	to rei	nforce	concep	pts intr	oduced	in cla	55.	
HL includes the following types of activities:	Reading reinforcement work & research.			Read	ling, reinfo	rcement wor	k & research	ı	•	Resea Projec	rch w	d learn	ed on	epts the lear	med co	ncept.	
How much time is			Grade				_	Grade		Π		_	_	Grade	_		
expected to be spent on HL per day?	9	KG1 30 minutes to an longer to do a tas			Time	longer to	es to an hour do a task the	for all grade n others) + I	GS s (some take Reading for 15	24	20 -	7 20- 30	20- 30	9 -40	10 1+ hr	11 hr	\dashv
	Time	minutes	,	ŭ	Ш	minutes				Time	30 mi n	mi n	mi n	min			
Who Marks HL?	Pee	ject teachers & Cl r Assessment. Par is given for object	ents can mark w		Peer.	Assessmen		an mark whe	Assessment & n an answer				l Self-a	issessi	oent		
HL & Continuous assessment - is it included as part of the Term's Report grade?	Hor rese	HL is optional, so wever a specific A earch assignment o essed when all stud	ctive Learning, V r project assignr	Workbook or nent can be	No. HL is optional as not all students do the HL task. However a research assignment or project assignment can be assessed where all students are informed to complete.			As a part of AFL strategies, not part of the Term's Report Grade									
When should HL be sent home?	Thu	ırsdays			Wednesdays			On Wednesdays Answers are uploaded on the following Tuesday									
What time should be given to complete it	Tue Ara	ldren can submit t isdays. bic and Islamic HI	L work should b	e sent on Sunday.	One week			l week									
Is HL compulsory or optional?	rese	active learning H arch/projects are o	compulsory.		Optional – however if the child requires additional practice, during revision week and on certain concepts/challenges/topics it is highly recommended			Compulsory									
What materials are provided so parents can support at home?	Creative ideas are provided in the home learning letter.			Power point presentation from Teachers, Education City and website links			Resources /links are shared										
Who quality controls HL?		de Team Leaders					t Subject Co			L				_	bject L		
How do we ensure that all classes in the same grade receive the same materials?	the	m Leaders sends a same email to pare uments.			Team Leaders sends an email to all teachers. They send the same email to parents with the attached HL documents.			Grade wise coordinators will set the WS for entire grade									

Home-School Contract

As per Authority requirements, all parents sign a Home-School Contract on admission & then Annually. The Home-School contract is binding. Failure to comply may lead to the blocking of the re-enrolment facility for the following Academic Year.

House System → Housepoints (HP)

We believe in positive discipline based on respect, so that your child is able to make safe &




sensible choices, & develop into a self-determining, responsible person. Our system includes rewards for good behaviour & achievement, & appropriate consequences for failing to follow our Code of Conduct.

Students belong to one of four Houses (Scorpion (red), Dolphin (blue), Arabian Horse (green) & Falcon (yellow). Students earn Housepoints for success in sporting & other competitions, showing improvement, positive attitude, good & consistent achievement in behaviour, conduct, academics, class participation, projects, and positive involvement in school life, leadership etc. At times HP could also be deducted. House Points, HP certificates and other awards are presented in Assemblies.

Every year, students are selected, after nomination, elections and interviews, to take on leadership roles to lead their peers & House. Roles include Class Leaders, Student Council Members, Houses Captains and Vice Captains (girls & boys), Head Boy/Head Girl & Deputy Head Girl/Boy). They supervise Break duties, committees, activities and support during school events.

- Housepoints are added up & certificates awarded for Toppers.
- Housepoint totals are collated to find the Termly and annual winner of the House trophy.
- Character & House Leaders organize Inter-House competitions.



- teamwork.
- Competitions & sporting events, such as Inter-House/Inter-School events & Sports days.
- Quality projects, classwork, HL, displays and progress.
- High academic achievement
- Participation in school events, activities & competitions
- Attendance and punctuality

- Smart uniform
- Showing concern or consideration
- Modeling safe, sensible Breaktime behaviour
- General knowledge, research skills
- Participation in competitions, class or other activities
- Showing citizenship, helpfulness, charity work etc.
- Good conduct & improvement
- On occasion, points can be deducted for failing to follow the Fab. 5 Rules & the Code of Conduct.

Other Rewards

- Certificates for 100% attendance, Commendation Certificates, Housepoint certificates, etc.
- Positions of responsibility.

ID. Cards

For safety & convenience, all students will be issued with a free identification card (ID) for use in school, the bus & Library. This should be worn to school daily. The card will be issued free of cost, but replacement cards will be charged at approx. AED21. Failure to wear the ID card is a health & safety risk, therefore a disciplinary issue.

International Mindedness

An important part of our 'hidden curriculum' is to develop character & Wellbeing, & to promote respect, tolerance & understanding of different cultures, languages, individual & religions differences (World Citizenship). We do this through the ME & Wellbeing curriculum, assemblies, shows, Sports Days, events & activities. Intolerance, Bullying & discrimination are illegal & not accepted at WSS.

Laboratories

- Science should is taught through practical activities, so Lab-use for practical activities is a regular part of the science curriculum.
- Health & safety are a priority.
- Older students should bring a Lab. coat for practicals.

Lateness & Punctuality

		WSS Daily Timetable							Format updated: 08/03/23			
WS	Whole School Reg (Education starts 7:30am)	Lesson 1	Lesson 2	Lesson 3	Break	Lesson 4	Lesson 5	Lesson 6	Break	Lesson 7	Lesson 8	Dispersal
	7:20- 7:30am	7:30- 8.15am	8.15- 9:00am	9:00- 9:45am	9:45- 10:10am	10:10- 10:55am	10:55- 11:40am	11:40- 12:25pm	12:25- 12:50pm	12:50- 1:35pm	1:35- 2:20pm	2:20- 2:30pm

- Learning to be punctual shows responsibility and successful, professional practice.
- Punctuality is a good habit for life!
- Students are expected to arrive at school, for duties and lessons punctually. **Arriving late disrupts learning & is a disciplinary issue**.
- a. The school day begins at 7:20am for students. Registration time (7:20-7:30am) is an important time for the Form Tutor (Class Teacher) to develop positive relationships, discuss important notices, attend Assembly, take tests & Quizzes, check Planners and follow-up with students.
- b. We follow a stepped approach to discipline, including the reinforcement of punctuality, as follows:

Student arr	ives at:	Action				
7:20-7:30am		 Student proceeds straight to class. Form Tutor marks him/her as late after 7:30am. HP deducted 				
After 7:30am		 Lobby doors are closed & the student must pass through Reception. Late students sign with their ID Card at Reception. 				
Number of 'le	ates'					
Per week	Perm month	Action by WSS Staff				
• 2 • 3 • 4 • 5	• 2-4 • 5 • 6 • 7 • 8	 Verbal warning by Teacher & Written note in Planner Loss of HP Written note in Planner SLT call to parents. GC/HEAD OF INCLUSION counseling if required. Incident Report with loss of Behaviour Points sent home. SLT meets with parents to discusses ways to improve punctuality, Warning Letter. 				

Leadership

Leadership is an important character trait/skill for current & future success. Leadership is reinforced through class activities & the hidden curriculum. All students are encouraged to take on responsibility & experience leadership oportunities as much as possible, such as peer teaching, group work, Environment Leader, Class Leader, Student Council member, House Captain/Vice Captain, Head Boy/Girl & Deputy Head Boy/Girl etc.

Learner Outcomes

All students will be supported to develop the following skills & characteristics:

Expected Learner Outcomes



In achieving our educational purpose, the teaching, curricula and learning environments in GEMS schools will produce successful learners who, by the time they graduate:

- are able to play an active role in their learning as life-long learners
- 2. are literate and numerate
- 3. are creative and productive users of technology
- 4. can think deeply and logically, and obtain and evaluate evidence in a disciplined way
- are creative, innovative and resourceful, and are able to solve problems in ways that draw upon a range of learning areas and disciplines
- have a sense of self-worth, self-awareness and personal identity that enables them to manage their emotional, mental, spiritual and physical well-being
- 7. exhibit personal values and attributes such as honesty, resilience, empathy and respect for others
- can work independently and can accept responsibility for their actions as individuals; while also being able to collaborate with others and work in teams, accepting shared responsibility as a team member
- can relate to all fellow humans openly, generously and peacefully and act with moral and ethical integrity
- 10. can act responsibly and contribute proactively to the values and practices of their community

Leave

• Please email the Teacher when your child is absent.

Medical Leave

- A **Medical Certificate** should be sent to the Teacher in the case of any **leave more than 3 days**, & in case of any missed exams.
- A **Medical Fitness Certificate** (safe to attend class) should be submitted to the school Clinic in the case of joining back after any serious injury, operation, or infectious disease.
- A WSS Clinic assessment & negative PCR report are required in case the child suffered from any COVID-19 symptoms.

Mid-Term Extended Leave

- Extended leave during Term-time is not allowed other than for medical reasons or extreme family emergencies.
- Students who take uninformed Leave for more than one month risk being 'Struck Off' the school & SPEA system (S/O).
- Please apply to PRE for a Leave Approval Form to submit to the Principal for more than 3 days' leave, (or print out & submit the form as on next page). Please note that Leave forms would only be processed by school subject to the clearence of all pending fees.
- SPEA require students to attend F2F for a minimum number of days. As per SPEA, it is not allowed to be promoted to the next year group if the student is absent for more than 15 consecutive days, or more than 30 days throughout the year.



Student name

Class

ID:

WSS Student Mid-Term Emergency Leave Application

Reason for leave:

Format updated: 15/8/22

Will return to

Leave from

Date:

		(date):	school on (date):				
Dear WSS Principal,							
Due to emergency, unavoidable reasons, we request Term-time leave for our child/children as a special case.							
 We understand that: Insufficient attendance is a disciplinary issue. Leave during Term time would only be approved for extreme emergencies (eg. medical reason, death in the family, family travel for urgent reasons, etc.). A Medical Certificate/Acceptable Evidence needs to be provided along with the Leave Application. Missed Term exams (except with student's Medical Leave Certificate) would be given '0' marks towards the Term Report, which would therefore be a maximum of a Pass mark only. If the child has a Medical Certificate for missed exams, then a Continuous Assessment mark will be given on the Term Report. As per SPEA, attendance of T3 Promotional exams is compulsory. School will process this Leave form subject to the clearing of all pending school fees. 							
Parent sign:		Date:					
Parent contact:							
Cashier/Accounts Officer sign: (there are no pending fees for the leave peri	iod as above):	Date:					
		• 					
✓ Principal comments: Leave is Approved:	Lagra is not Approved:	To be failed in T3	Inform Section				
Leave is Approved: Give continuous assessment mark for	Leave is <u>not</u> Approved: o Student to be given '0' marks	SPEA & Report data if continuous assessment	SLT if absence continues beyond				
Report Grades	for exams & minimum pass grade (50%) for Report Grades	grades are Fail	√ approved date, or				
 Assessment not to be rescheduled Assessment may be rescheduled subject 	 Assessments not to be rescheduled 		if a FD				
to Section SLT approval	 This is for information only 						
Medical Leave Certificate attached	Not Medical Leave. No MC for student attached	Comments:					
Other approved Evidence attached	 No Evidence attached Evidence attached is 						

Leaving WSS (see also 'Fees')

Sign:

Completing MOE processes when a child changes school takes time. Parents who wish to take their children out of WSS need to:

- 1) Online application for a TC should be done by the first week of June for end-of-year leavers due to summer leave. Late applications will delay completion of TC after the summer Break.
- 2) Clear all outstanding fees
- 3) Apply & pay for a TC through their online portal
- 4) SPEA attests the TC, as arranged by GRE.

Library

Our 2 school Libraries are managed by full-time librarians, providing a selection of reading material (in English, Arabic & French) library competitions, newspapers, reference materials, fiction, non-fiction books and computer & internet access. Borrowing Library & Reading books is a part of our compulsory curriculum.

- All children visit the library with their teacher once a week to borrow new books or read together.
- A library period is part of every student's Arabic & English curriculum.
- A replacement charge will be levied for lost (not returned) or damaged books (including reading books).

Lockers

- Primary-Secondary students are allocated a school locker for that academic year.
- Books, spare stationary & learning materials for school may be stored in the locker. **School is not responsible for lost items**. Students are responsible for providing a padlock & keeping the locker clean & tidy.
- Decoration/grafitti is not permitted.
- Damage to the locker & loss/damage of locker key will be charged.

Lost Property

- Items of lost property are deposited in the 'Lost and Found' cupboard in East Lobby.
- Valuable items are kept in the safe by the MSO.
- Non-collected items are sent to charity at the end of each Term.
- Please **name all your child's belongings** (a CD marker pen on the label works well), so that lost items can be returned to your child if found.

Marking

- WSS has a Marking Policy. Regular marking should involve responding to students' progress & achievement regularly to a subject-appropriate level, signing & a WALT/LFQ/WILF-related comment at the end of *some* extended pieces of work, with target-setting for 'next steps'.
- Not every piece of work will be marked.
- Marking will not be done every lesson.
- Not all spelling mistakes will be corrected, depending on the subject & Learning Objective.
- Some work will be **self or peer assessed** to encourage more reflection on the learning & success criteria.
- Students are expected to reflect on & respond to the teacher's marking comments, as these outline & guide 'next steps' in learning.
- If your child's work is not being marked regularly, please contact the Section SLT for follow-up.

Medical Facilities (see also Health & Safety)

- The school's 2 Clinics are located on the ground floor opposite the Bookstore.
- We have four nurses and two full time doctors.
- If you have any concern about the health of your child, please feel free to contact the medical team.
- The Doctors' decisions related to all health & MOH matters are final.

Accidents and Emergencies

• When your child requires emergency treatment, every effort will be made to contact you. To assist with this,

please keep school informed of any changes in your contact details.

• In the case of a serious emergency, the school's doctor will call an ambulance & the child will be transferred to the government hospital (usually Al Qassimi Hospital).

Immunization → Vaccination Programmes

- Every effort should be made to have your child's vaccinations up-to-date prior to them starting WSS.
- The Ministry of Health requires that you submit your child's vaccination record to the Clinic. This will be checked against the U.A.E. immunization schedule and you will be advised of any due vaccinations.
- Students must be vaccinated at school as per Ministry of Health policy. Please sign & return any consent forms within one week to the medical team.

Medical Checkup:

- The Ministry of Health requires school to give students full medical examinations & eye tests at certain times,
 & for new students on joining. These are carried out by the school doctor and are basic, non-invasive procedures.
- You may receive a 'Referral letter' if your child is diagnosed with any medical problem.
- We recommend that you continue regular medical & eye checks with your family medical practitioner as well.

Medical Approval Forms:

- At the start of each academic year, you will be required to complete a medical form. Please return promptly with all required medical information.
- It is very important that the school is made aware of any medical condition or special needs that your child has and/or any medication they are on. This will help us in case of emergency treatment. The forms are as follows:
 - 1. School Health General Parent Medical Consent form, as found in the Student Planner. As per MOH rules, school is not allowed to provide medical services without it, except in emergency situations. All student to submit this on admission & at the start of each academic year (see Form 1 below).
 - 2. Parent Consent for Medical Condition Management & Medicine Administration. This is to be filled for students with any medical condition & those who require medicine to be administered in school (see Form 2 below).

Form 1



نموذج مو افقة عام

School Health General Consent Form

Student's Name: School	اسم الطالب: المدرسة: المدرسة: الربخ الميلاد: الجنسية: الجنسية: الجنسية: اذه الهوية: اذا الموقع أدناه أوافق على تقديم الخدمات الصحية لإبني/لإبنتي في عيادة المدرسة بواسطة ممرض/ة الصحة المدرسية. ان موافقتي على هذه الخدمات الصحية تبقى سارية المفعول لحين أقوم أذا برفض هذه الخدمات لإبدي/ إبنتي أو حين انتقال الطالب/الطالبة من المدارس الحكومية.
My consent involves a general approval of curative and / or preventive services that may include first aid, screening for height, weight, vision acuity, vaccination, hearing test, Dental checkup, blood test for CBC and referral to primary health care centers or emergency room when necessary & to administer the following emergency medications when needed	أن موافقتي على هذه الخدمات الصحية هي موافقة عامة على أي اجراءات وقائية وعانجية، فيلس الوزن اجراءات وقائية وعانجية، وتشمل الإسعافات الأولية، فيلس الوزن والطول، حده الإبصار، التطعمات، فحص السمع، فحص الاسدان، عمل تحليل الدم للفحص الشامل، التحويلات إلى مراكز الرعاية الصحية الاولية وأقسام الطواريء، وإعطاء الأدوية التالية عند الضرورة:
1. Paracetamol to control mild to moderate pain and fever. 2. Antihistamine cream to relieve mild to moderate skin allergies. 3- Epinephrine in an acute allergic reaction 4- Salbutamol inhaler to control asthmatic symptoms. Please list any precautions or contraindications to the above medications that the school nurse needs to know:	 البدادول التخفيف حدة الألم نو الدرجة البسيطة أو المتوسطة ومخفض الحرارة. كريم مضاد للهستامين للتخفيف من حالات حساسية الجلد البسيطة والمتوسطة. الإبيبيغرين في حالة الحساسية الحادة. فتتولين (سالبيوتامول) لعاذج أعراض الربو. الرجاء ذكر اي موانع لإستخدام الأدوية أو أي احتياطات طبية على الممرض/ المعرضة أن يعرفها:
In case of refusal, the above services will not to be offered except in emergency situations which require immediate intervention. If my Son/daughter needs to be transferred to the clinic or emergency room in either my absence or the legal guardian's absence, then I authorize the school to transfer him/her as needed. I also understand that medical record is confidential document. The information in it is circulated only by members of the medical team of the MOHAP.	في حال عدم موافقتكم ، يرجى العلم بأنه لن تستطيع تقديم هذه الخدمات عدد حاجة ابنكم / ابنتكم لها الا في الحالات الطارئة القصوى التي تلام تنخلدا السريع. إذا أصبب ابدي / ابنتي بأي حالة طارئة تستدعي النقل إلى العيادة أو الطواريء ولم أكن متواجدا أو من ينوب عنى فإني أعطى الصائحية لإدارة المدرسة لنقله/ نقلها حسب الحاجة. إن الملف الصحى للطالب / للطالبة وثيقة سرية لا يتم تداول المعلومات الموجودة بها الا من قبل أعضاء الغريق الطبي لوزارة الصحة.
Name:	الاسم: توقيع ولي الأمر: صلة القرابة: رقم الهاتف: التاريخ:



ws				Iedical Condition istering Medicine		Date:	
	Mana	igement & Aun				ľ	Ipdated 20/4/20
Student's n	ame:			ID:		Class:	
Health Car	d:			DOB:			
Child's me	dical history rela	ted to this medical C	ondi				
17 11 1	100			Please tick (√) a:		
Medical condition: Allergies (other than food/medicine. Specify which allergies)						Yes	No
Bronchial a	s thma						
Diabetes m	Diabetes mellitus						
Epilepsy							
Food allerg	y (specify which,	ifyes)					
Heart dise							
Medicine al	llergy (specify wh	ich medicines, if yes)					
Myasthenia	gravis						
Others (spe	cify, if yes):						
Child's Physician Name: Clinic/Hospital name & Address					dress	\$:	
Physician's	Phone no:						
Emergency	Contacts						
Name		Relationship	Co	ntact no:			

Form 2, p2

If you ticked yes for any illness, please submit the following	ng to the WSS Clinic:
 An updated medical report has to be submitted to the school clinic in the beginning of the academic year. 	If your child needs any medications to be administrated during school hours, a doctor's prescription needs to be submitted. Medications should be delivered by the parent/guardians to
An updated medical report must be submitted to the school clinic when there is any change in your child's health condition or any new medical condition arises for your child.	the clinic. 5. Any required medication must be sent in the original packaging and should be clearly labeled with student's name, required doses, timing and
 In case of any changes, please contact school medical team to update this consent form accordingly. 	route of administration. (see page 2).
I authorize the medical staff trained in the basics of the first aid in the school clinic to give my child first aid when they deem it necessary. I understand that every effort will be made to contact	 I authorize the medical staff to disclose the health condition of my child to other concerned staff in school as required for my child's health, wellbeing and safety.
me in the event of an emergency requiring Medical attention for my child. However, if I cannot be reached in case of emergency, I hereby authorize the medical	In case of any change of the emergency contact, I will update the medical team.
team to transport my child to the nearest medical care facility (government hospital as per MOH rules) in an ambulance to secure necessary medical treatment for my child's urgent health and wellbeing.	 In case of any changes in the health condition of my child, I will contact the school medical team to update this consent form accordingly.
Parent Sign:	Date:
Mobile:	

Details of the Medicines to be Administered to my Child							
Name of medicine	Dose\frequency	Route of administration					
Parent Sign:		Date:					
Mobile:	'						

Medicines:

- Students are **not permitted to carry medicine with them around school** under any circumstances.
- If your child needs medication at school, please hand it to the Clinic where it will be stored safely. Your child will be required to come to the clinic at the appropriate time to take it.
- You must also inform the Clinic if any medicine may be needed at the school for an existing condition such as an inhaler for asthma, insulin for diabetes, or an Epipen for allergies.
- Any remaining Medicine must be collected by parent/Guardian from the Clinic. If uncollected after one week it would be discarded through Wekaya.
- Please complete & submit the Medicine Consent Form as required (collect from the Clinic).

Meeting Us

You are most welcome to come into school, or arrange an online TEAMS Meeting, to see your child's teachers & the Senior Leadership Team (SLT), as we have an 'Open Door' policy. However, it is always better to make a prior appointment to ensure our availability.

- Feel free to directly email, send Planner note or contact the PRE, who will help set up an appointment.
- You may also email in or submit the following Meeting Request form, & we will get back to you within 48 working hours with an appointment time.
- Staff will come to Reception to use the Conference or Meeting room for meetings to meet you when you have an appointment, so please do not go inside school.

ľ	WSS Parent Meeting Request & Minutes							Γ	ate:				
						TD					41	Upda	tted 4/7/2.
stu	dent name:					ID:				10	lass:		
štu	dent name:					ID:				C	lass:		
Pai	rent name:				'			Mobile:					
Em	ıail:												
	A. Meetin Class Tea or Form 7	cher	quest	with (GRE	<u> </u>	-	TL for Y	ear	Guidance Counselor			Head (
	MSO	i dioi		PRE Principal Registrar		•		Subjec					
	SLT; Jun	ior		SLT;	Primary		SLT; Secondary Vice Princip		cipal	al O		Other:	
Mtg. meeting meeting within on email within 2 a working Mobile me working days week													
Par	rent Comme	ents (s	g pre	ferred a									
	rent Comme		g pre	ferred d									

To be completed by WSS staff hosting the meeting: Meeting attended by: Date: $\mathbf{w}\mathbf{w}\mathbf{w}$ EBI Agenda Actions: Who: Deadline: Details: item: Next meeting date: Agenda items: Meeting Minutes prepared by: Date:

File in student's Portfolio when Issue closed

Music

Music is part of our curriculum, with assessment marks awarded. However, if you do not wish your child to participate due to a religious reason, please write the teacher a note. Your child will sit at the back of the class & does not have to participate. In this case it would not be possible to grade for music. However, please note that singing the UAE National Anthem & school song is a regular part of school assemblies & events & all students are expected to stand smartly & sing these respectfully.

Newsletters

- School Newsletters are published regularly by the Principal (usually weekly & emailed & posted on the school website), to inform, update, celebrate success & to share students' learning with parents.
- Please read them to ensure that you keep up-to-date with important dates & information.
- Feel free to share pictures & information about your child's achievements with the Principal for publishing in the Newsletter.

Notebooks

- All student books should have the student's **name**, **class & subject** written on the front cover of all their books.
- Please cover with **transparent plastic or plain brown paper** (or other suitable covering).
- Graffiti on books is unacceptable.

<u>Parents</u>

Parents are an integral part of the WSS team, with rights & responsibilities as outlined in our Home-School Contract & defined in our Code of Conduct. We believe that **mutual respect** & **cooperative communication** are key to a successful, productive & professional partnership. Please note:

- We have an 'open door' policy, which means that if we are free, we will arrange to meet you without an appointment. However, we **recommend that you email us to make an appointment** to ensure availability.
- Parents are encouraged to attend our school functions/events. Please always report to Reception for assistance.
- Junior parents only may drop their children directly off at the class (7:20-7:45am) & pick up at end of day from classes, subject to carrying the correct ID Pass. All other parents & times, parents need to report to Reception.
- It is strictly forbidden for any parent to speak directly to, or touch in any way, other peoples' children, except with parent permission.
- All visitors (other than at regular drop off & pick up times) need to sign in (at the main gate &/or Reception). Any visitor entering insidue the school must also take a 'Visitor Pass' from Reception.
- Verbal or physical abuse of any WSS community member is unacceptable.

Parent ID & WSS Parent Pass

• For the safety of our children, access into school for visitors is restricted. Anyone entering school premises must submit a picture ID (such as Emirates ID Card) to Reception & take a Visitor Pass. WSS Parents are issued with a WSS Parent ID Pass, so please bring this with you if you want to go inside school for any reason (Assembly, Coffee Morning Session, Sports Day, PTM etc.), as well as an Al Hosn Green Pass in times of COVID. Since our children's safety is a critical issue, please note that anyone failing to supply a picture ID will not be allowed inside the school.

Parent - Teacher Communication

Regular communication by the teacher (emails & Planner notes) to home is expected. We believe that parents and teachers are partners in the educational process and we support parental engagement through the following:

- Using the Student Planner as a communication link
- Emails to teachers, PRE or SLT

- Feedback at Parent-Teacher Meetings (PTM)
- Attending school open days, events, activities & Coffee Mornings
- Meeting teachers, PRE, MLT/SLT, Head of Inclusion for discussion whenever necessary
- Active membership of the PPP
- Parents will be given their children's teachers' work email IDs, and are free to communicate regarding their children's progress & achievement, concerns, queries & information (such as COVID Positive/Cliose Contact cases, leave requests, family circumstances that may be challenging their children etc).
- Teachers must respond to your emails within 48 working hours. If they do not, please inform SLT for follow-up.
- Teachers & management will respond to emails during working hours (7:20am-3:30pm) on working days (Sunday-Thursday).

Parent-Teacher Meetings (PTM)

PTM are held at least Termly and notification is given by email/SMS/Newsletter, though you are welcome to request additional home-school meetings with Teachers/SLT as required..

- 5-7 minutes are allocated per parent (after that, the teacher may ask if you wish to have another appointment at a later date to complete the issue. If other parents are waiting, the teacher must stop the meeting with you & offer you a future appointment).
- Parents can request privacy as required.
- Our Code of Conduct is based on respect; all WSS stakeholders have the responsibility & right to respectful communication. Shouting or rudeness is unacceptable to/from any parent/Teacher.
- Confidentiality; WSS staff are not allowed to discuss school issues, colleagues or other students/parents with anyone else. They are only able to discuss your own child with you. They are not allowed to give out other parents', their own or other staff personal contact numbers (only work email ID).

Positive Parent Partners (PPP)

- The Positive Parent Partners is a voluntary group of parents committed to school improvement & parental engagement, who meet regularly to plan activities to support the school's development plan.
- The PPP's role is **not to discuss individual student/parent issues**; these should be directed to the school's Parent Relations Executive (PRE).
- The PPP is a support body, and does not directly interfere in operational matters.
- The aim of the WSS PPP is to foster parent-school-community cooperation, communication, inclusion & partnership & to support school's vision of 'Excellence Through Teamwork; Success for all' through the development of parent-school-community engagement, to enrich the lives of all our children.
- The PPP works closely with the school to support school improvement targets, shares ideas, problem-solve & share expertise.
- Examples of PPP activities may be involvement in LAB membership, presentations to students or other parents, involvement in National Day and International Day, arranging learning-related activities for students, volunteering in class, sharing brilliant ideas etc. The list is endless!
- If you wish to join, please contact the PRE.

Phones

Except during COVID Protocols, the use of mobile phones by students in school is against MOE rules, causes distraction & disruption, may be used for inappropriate photography & may be lost/stolen. Therefore, please note:

- Unless otherwise agreed by WSS management, it is not permitted for students to bring a mobile phone to school (or any other device that takes photos).
- WSS accepts no responsibility whatsoever for the loss/theft/damage to any electronic item/phone brought into school.
- If any teacher sees your child with a mobile phone in school/bus, it will be confiscated, & you will need to

come into school to collect it.

- Random Bag checks may be done.
- Phones taken into an examination room will be considered as 'cheating' & the student subject to disciplinary action.
- In case of extreme emergency requiring your child to carry a phone to school, please write a note in your child's Planner & ask your child to leave the phone with the Section SLT for safe keeping for the day.

Parties (see also Birthdays)

- From time-to-time we organise class parties for special occasions, such as end-of-year, National Day, International Day, Parental Engagement Week etc.
- Food contributions are always optional.
- If you send in food, please **send healthy options**, & stick to the requested items & amount for health & safety reasons & to avoid wastage.
- During COVID, it is not allowed to share food.

Photocopying

Black & white photocopying will be charged at AED1.25 per A4 sheet (including VAT).

Photographs

- Usually, a professional photographer visits the school each year to take student individual and class photographs, which are then available for purchase, if you wish.
- Parents are not allowed to take photographs of other children/adults without the parents' permission.

Physical Education (PE)

WSS has an active sports programme, including inter-school competitions, school teams & ASP training (subject to COVID protocols):

- All students have weekly PE lessons, which include a range of outdoor & indoor games & sports.
- They can come to school dressed in their PE kit on PE days.
- If your child is not fit enough to participate in the PE lesson, please write a Planner note.
- Wearing PE kit for PE lessons is compulsory. Students wear the PE T-shirt of their House colour (allocated depending on their class).
- All students participate in an annual Sports Day.
- Older students may be invited to join the school teams to participate in inter-House & inter-school matches/competitions.

Planners

We encourage regular communication between school and home as parents are our **partners in education**. The **students' Planner** is an excellent medium of communicating with the teacher about regular concerns and for sharing information.

- Please read your child's Planner at least weekly, to check notices and sign any notes or circulars/letters of information & send it back with your child each day.
- Your child must bring their Planner daily as is a requirement. Failure to do so is a disciplinary issue.

Prayer Rooms

There are 2 prayer rooms on the first floor (one male, one female). Students are not allowed to go during regular lesson times or without adult supervision. Parents wishing to use one need to get a Parent Pass from Reception.

Projects

Making projects is part of our students' curriculum/HL/HW policy. These can be for assessment or just concept reinforcement. Projects should:

- **Be student's own work** (not parents')
- Be written in the students' own words (not 'cut & paste text' copied directly from internet)
- Student should understand exactly what the WALT/LFQ of the project is & be able to explain/talk about it to the class/Teacher & classmates in their own words.
- Not cost a lot of money or involve many bought resources, unless you wish.
- Be portable (avoid huge, complicated projects unless for Innovation/Science Fairs). One sheet of A4 or A3 paper is fine (& is easy to display).

<u>Promotion to the Next Year Group; Criteria as per MOE rules (Subject to change)</u>

- Primary students must obtain a pass mark of 50% in all subjects for promotion to the next Grade (60% for Secondary). If a student is failing in fewer than four subjects, he/she has to appear for the *Resit Exams*.
- Any student failing 4 or more subjects will be detained (subject to SPEA approval)
- Students failing fewer than 4 subjects will be retested (before end of the same academic year).
- Students failing in 4 or more subjects are detained in the current Year Group.
- Term 3 Report Grades are submitted for approval to MOE SPEA at the end of each academic year. Reports are published only after MOE/SPEA approval.
- Report publication is subject to all fee clearence, & Registration with SPEA.

Reading

- This is one of the most important skills your child learns in school! Your Junior & Primary children will follow a reading programme.
- We welcome parent volunteers to spend time in school as a 'Reading Mentor' with young children. If interested, please meet the PRE or relevant Section SLT.



Supporting Reading at Home, Junior-Primary Students

The more support that you are able to give at home, the better your child will do in school! Praise often, read daily read to your child, or let your child read to you regularly.

- 1. Revise the *phonics* (letter sounds a-z) until your child is confident with them.
- 2. *Listen* to your child read daily, even if it is only for a few minutes.
- 3. *Discuss* what has been read (ask questions, talk about the pictures & new vocabulary, check that your child understands, ask your child to predict what happens next & say why).

Phonics

- When children start at WSS we teach them the sounds of letters. As they learn other reading skills they do not need to rely on phonics, but until they reach this stage using phonics is an invaluable reading aid.
- There are two skills which must be learned: 1) learning to break words down and 2) learning to blend the sounds together to form words. Even very small children are easily able to learn these skills.

Breaking up words

You can play games to teach this. For example, say: "Point to the c a t". Don't say the names of the letters, but say their sounds. It should sound like "Kuh Ah Tuh" rather than "See Ay Tee".

Blending Sounds

The object here is to be able to say "Kuh Ah Tuh", and hear "cat". When the child can effortlessly look at the symbols and 'hear" the word, he/she's a proficient reader. The only way to make this effortless is through regular

practice.

The Phonetic Alphabet

Please use the following letter sounds when helping your child to learn the alphabet:

a as in ant	b as in b ut	c as in cut	d as in dug	e as in egg
f as in f ar	\boldsymbol{g} as in \boldsymbol{g} ate	h as in h ut	\boldsymbol{i} as in \mathbf{i} nk	$m{j}$ as in $m{j}$ ug
\boldsymbol{k} as in \mathbf{c} ut	<i>l</i> as in lump	m as in mum	n as in nut	o as in odd
\boldsymbol{p} as in p ink	q as in quick	r as in run	s as in sun	t as in ten
u as in under	v as in verb	w as in word	x as in axe	y as in young

z as in buzz

Registration Time (morning)

- Registration time takes place each morning 7:20-7:45am.
- Registration time is important as it is used for extra reading practice, Assembly, mental maths tests, spelling tests, Wellbeing Curriculum, etc.
- Repeated lateness is a disciplinary issue, as it impact on own & others' learning.

Registration with SPEA (see also 'Admmission')

Official Ministry of Education (MOE) Online Registration

- Sharjah MOE (Sharjah Private Education Authority SPEA) has a mandatory online registration/data base system for all students.
- If your child is not registered, then his/her time at school will not be counted, your child will have to 'resit' the Year, we will not re-enroll your child & you will incur a large fine.
- In order for us to avoid these issues & complete the registration process we require the following **current** documents before your child joins the school (check with Registration Team for updated list):
 - 1. Current passport copy
 - 2. Current Residence Visa copy
 - 3. Current Emirates ID copy & original ID to scan.
 - 4. 2 Current photographs

- 5. Attested TC from previous school
- 6. Attested last Marksheet/Report from previous school
- Contact the Registrar if you require clarification

Reports

Students' formal academic reports are published (uploaded online for parents to access), three times throughout the school year, subject to clearance of that Term's school, bus fees & SPEA system Registration. Report prints will be charged.

Report Grade Key							
A* = 90 - 100%	A = 80 - 89%	B = 70 - 79%	C = 60 - 69%	D = 50 - 59%	F = Below 50%		
Outstanding Very Good Good Acceptable Weak Fail							

Safeguarding

Child Safeguarding is our #1 priority! Safeguarding, which includes Health & safety, is the responsibility of all the WSS community. Please note the following:

Banned Dangerous Items

For Health & Safety reasons, please do not allow your child to bring in any of the following, or similar items. Bringing such items is dangerous, so is a disciplinary issue.

Sharps	Allergies	Hazzardous	Other
Knives,	Nuts (due to	Glass items,	Tiny items that could be a
Sharp	possible fatal	Flamable items such as matches, candles or lighters,	choking hazzard,
scissors,	allergies)	Poisonous chemicals,	Pets & other animals
Paper cutters		Perfume , sprays , foam sprays , or any other chemical that	Caps, poppers, fireworkes
		could get into the children's eyes & hurt them.	etc

Clinic & Medical Issues

- Always keep your sick child at home, for his/her health & as germs spread quickly to other children at school.
- Never send children to school if they have a temperature. Students with a fever (a temperature above 37.5°) or any one flu-like symptom will not be admitted to class, will be sent home & required to do a PCR test.
- Visitors to school will not be admitted if found to have a fever (a temperature above 37.5°).
- Your child may bring a small, personal bottle of **hand sanitizer** to school, if you wish. Please teach you child to keep it in the bag & use it responsibly to avoid it getting into eyes.
- Hospital trips in case of a medical emergency requiring your child's urgent hospitalization, the school Clinic will call an ambulance to transport your child to the hospital, if parents cannot get to school in time. Parents would be informed & the child would be escorted by Clinic staff, according to patient's condition as determined by the Dr.
- An ambulance would only be called at the Doctor's discretion in case of critical medical emergency.
- The school nurse maintains students' medical files. Every student has a medical file and a log is kept of all treatment. Teachers send sick/injured students to the Clinic, which provides care and treatment and informs parents.
- Parents need to sign a 'Consent to treat' form in order to receive WSS Clinic treatment.
- Children returning to school after a serious or contagious accident/illness (including Lice) first need to get the following 'Fitness to Return to Class' certificate signed by the Clinic before joining back to class:

WS	Stradent Fitness to Between to Class		Date of Examination:				
Stude		t Fitness to Return to Class			Time of Examination:		
			Updated 7/7/21				
Student nai	ne:		ID:		Class:		
Reason for	Clinic Visit:		•				
	al (tick & sign):						
I hav	e examined the abov	e student & found him/her to	be fit to ret	urn to cla	iss.		
I hav	I have examined the above student & found him/her not to be fit to return to class.						
Fitness to return to school Medical Certificate provided by parent							
Fitness to return to school Medical Certificate not provided by parent							
Sign:		Comments:					

Please note the following accident & injury follow-up by medical team:

- 1. **Minor medical issues**: 1) treat in the clinic, 2) Planner note, 3) child sent back to class, 4) child called back to clinic for further observation, if required.
- 2. **Suspected injuries of a non-critical issue**; inform parents that, 1) It is not critical, 2) The issue, 3) Medical Team will continue to observe, 4) Would parent like to collect child now or wait & the child will go home by usual means? 5) Dr. to provide a hospital referral in case of critical/serious cases, or if parent asks for it, 6) If the student is suspected to have a fracture, he will not be sent by bus.
- 3. **Critical issues:** 1) emergency first aid to stabilize, 2) call ambulance, 3) call parent.

Code of Conduct

• Our Code of Conduct includes e-safety incidents. WSS also has E-Safety Policy & BYOD Agreement Policy. Cyberbullying and inappropriate messaging by students will be treated as seriously as any other type of bullying and will be managed through our anti-bullying procedures. Serious incidents may be managed in line with our child protection procedures.

Communication (Medical Issues)

WSS Medical staff are **contactable by email/school landline during the working week only**, not at weekends. Therefore, if you need to contact the Medical team or teacher about a health-related issue, feel free to email them at any time, however, you would only get a reply during the next working day.

Communicable diseases (including Influenza & COVID-19)

- The communicable diseases commonly seen in schools are Conjunctivitis, Chicken Pox, Measles, Influenza, Hand Foot and Mouth disease, gastroenteritis, seasonal flu, etc.
- It is an Authority requirement to inform the school (please inform Class/Form teacher & clinic) of any Communicable Disease absence of your child, plus in the case of your child being a Close Contact or Confirmed Case of COVID.
- If a student develops signs and symptoms (fever, rash, vomiting or/and diarrhea etc) of suspected communicable disease, She/he should **be seen by doctor** and **rest at home for the duration of illness**. The time period for each condition varies, so we request that a child receives a proper care at home as long as required.
- Upon returning to school a fitness certificate by attended physician or pediatrician (medical report from the treating physician stating that the student is fit to join school on(date) must be provided to the clinic.
- If the child returns to school prior to the completion of the recommended isolation period as recommended by his treating physician, parents will be requested to take their child home.
- The clinic team has to be informed as early as it is possible of any case of communicable disease regarding WSS staff and students.
- In case of communicable disease among students, all students of the concerned class will be examined by doctor, and the measures will be taken by school to control and to minimize the transmission of the infection.
- The Authority's Preventive Medicine Department will be notified about the situation. A parent notification letter regarding the condition will be sent to parents if required.

E-Safety (see also E-Safety Policy & BYOD Agreement Policy)

Children and young people commonly use electronic equipment, including mobile phones, tablets and computers on a daily basis to access the internet and share content and images via social networking sites such as Facebook, Twitter, MSN, Tumblr, Snapchat and Instagram. These technologies and the internet are a source of fun, entertainment, communication and education. Unfortunately, however, some adults and young people will use those technologies to harm children, for example sending hurtful or abusive texts and emails to grooming and enticing children, webcam photography or face-to-face meetings. Students may also be distressed or harmed by

accessing inappropriate websites that promote unhealthy lifestyles, extremist behaviour and criminal activity. Chatrooms and social networking sites are the more obvious sources of inappropriate and harmful behaviour and students are not allowed to access those sites in school. Many students own or have access to hand-held devices and parents are encouraged to consider measures to limit & keep their children safe when using the internet and social media at home and in the community.

- Please inform school if you do not wish your child's picture to appear in Social Media
- Students should be supervised while using the net, at home and school.
- DfES guidance is available at http://www.safety.ngfl.gov.uk
- Students may bring personal BYO devices to school for educational purposes with parent plus SLT approval, & after parents & students sign the school's E-Safety Agreement letter.
- Fab. 5 Rule #1; We Do Our Best Students will use the Internet for planned educational purposes/activities only.
- Fab. 5 Rule #2; We Respect Each Other Students will not use the Internet, email, mobile phones or any other ICT equipment to be mean, rude, or unkind about other people
- Fab. 5 Rule #4; We are Safe & Sensible Students should never enter any personal information about themselves (or others) on the Internet.
- Students are expected to use their common sense and not access or share inappropriate material on the Internet
- If unsure of their online safety students will ask an adult for assistance.
- Teach your child to switch it off & tell parent/teacher if they inadvertently accesses anything inappropriate.
- All staff receive online safety training.
- If you have any e-safety concerns please contact your Section SLT or E-Safety Leader/DSL Ms. Rema rema.p_wss@gemsedu.com

Online communication between staff and students

- WSS staff must follow strict rules relating to personal online activity, use of social networking and electronic communication with students.
- WSS staff may use only school email and website addresses for school work and communication, and never personal ones.
- Do please let school management know immediately if you have any concerns with staff safeguarding behaviour; staff found to be in breach of these rules would be subject to serious disciplinary action.

Food & Snack (see also Birthdays & Parties')

- Please send only healthy food to school for snack/lunch, Birthdays & other events. Junk foods with high fat & sugar, or that are highly processed, are unhealthy & can contribute to diabetes, obesity & hyperactivity in some children. If your child brings these foods (fizzy drinks, chips, chocolates, sweets, cake, biscuits, pastries) to school the teacher will:
 - 1. Give a verbal warning & send home.
 - 2. Planner note
 - 3. Confiscation of junk party food
- Healthy food suggestions; sandwiches, pasta, rice, noodles, oat bars, fruit, sugar-free juices, milk, yoghurt, cheese, vegetables etc.

Illness

To concentrate and function effectively at school, your children must be in good health. It is therefore important that a sick child must rest at home. A fitness certificate must be submitted to the Clinic after complete recovery, before returning to class. This is to reduce cross-infection of other students.

In case of fever, serious injury or illness, the medical team will:

- Keep the child in the Clinic, to be collected by the parent.
- Require a PCR test

- Student with a fever (above 37.5°), or infectious disease will be sent home.
- The student will not be sent back to class or home by Bus, to protect the health of the other children
- Treatment decisions are made by the Doctor & are non-negotiable.

Other Peoples' Children

- It is strictly forbidden for any parent to speak directly to, or touch, other peoples' children, except with their parent's permission.
- In case you have an issue with another WSS student, please bring your concern to the school PRE/Management for their follow-up & support.
- Taking Other People's Children Home; if you need someone else to take your child home, it is critical that you inform school in writing in the morning, so that we can inform BBT, Security and the teacher. It is absolutely not allowed to take someone else's child out of school without the parent's written permission.

Safeguarding; Expectations of Staff Behaviour

Staff are not allowed to do any of the following. If they do so, please immediately report the incident to school management (Safeguarding rules apply to all members of the WSS community, including parents. Incidents of abuse of children/staff would be reported by WSS to the authorities):

Entering into/encourage/support or conduct any kind of relationship (physical or non-physical) with a student outside the strict professional limits of their job description. This includes touching inappropriately, suggestive comments, lifts in own transport, personal communication, such as on Social Media websites, phone calls/SMS, private meetings, emails unrelated to school work, giving car lifts, gifts other than as approved by Section SLT as per policy, social activities outside school, visits to home etc.

Any form of physical (corporal) punishment

Any form of emotional abuse, such as sarcasm, humiliation, swearing and screaming,

Breaking confidentiality about any student (family), colleague, GEMS or school information except with concerned staff & SLT. It is not allowed **by law for anyone** to spread rumour/gossip, share confidential information or defame anyone, or any organisation on Social Media.

Sharps (scissors, knives, needles & Paper-Cutters)

- Due to health & safety concerns, no sharp scissors, knives or paper-cutters, are allowed in school.
- Equipment required for art lessons will be supplied by the school.
- Please do not send sharps to school with your child, unless the teacher asks older students (via Planner note) for specially designed, child-safe scissors for craft activities.

Security; Parent ID Cards

- Wearing your school ID is mandatory to be worn and visible at all times when on site.
- Any Y3-13 parent wishing to access the school grounds must have their school ID card with its yellow lanyard.
- Junior parents will be issued with a red lanyard, which allows them to the class for drop-off & pick-up.
- The initial school ID will be issued free of charge. However, in case of loss, replacement will be charged at AED 21/-.
- If you do not bring your ID card to school, you will be required to sign in at the gate & deposit your EID card to receive a visitor' Pass.

Trips; School Trip Policy of 'At Risk' students with Critical Health Issues

Adrenaline (EPI) Pen for Anaphylactic Shock:

• Primary and Junior students should be accompanied by their parent.

Asthma:

Primary and Junior students may take all type of inhaler with the first aider if medical prescription is available.

• Secondary students may take all type of inhaler if they are trained on it and medical prescription is available.

Diabetes Mellitus:

- Junior & Primary students need to be accompanied by their parent.
- Secondary students do not need to be accompanied by their parent.
- No insulin or glucagon will be sent with the child or the teacher (Insulin could be a killer medicine if taken in an improper way or mistakenly taken).
- The teacher needs to inform the Clinic before any trip, and the blood sugar of the diabetic child must be checked just before the trip and immediately after the child reaches back to school.

Myasthenia gravis:

Primary and Secondary students can take their tablet under teacher supervision.

Vaccination

- Vaccination programmes are conducted in school by the Medical team as per MOH policy.
- Vaccination programmes are essential for the health of all in the UAE community & are a compulsory requirement of the UAE MOH.
- Vaccinations are conducted annually for Y2 (MMR -Dtap -Chicken pox-Polio), and Y12 (Tdap), plus any other vaccinations as per MOH.
- Parents must submit an updated vaccination card to the Clinic in the case of WSS admission, and also one week before any vaccination being given in school.
- Students who are newly admitted should provide the medical file from the previous school.
- A parent consent form & pre-vaccination questionnaire are sent home three weeks before the date of vaccination. The Consent form must be completed, signed & returned to the Clinic within one week. The Clinic will clarify any comment written in the consent form by the parent regarding medicines, allergies and illnesses. Failure to do this is a disciplinary issue.
- If the parent submitted a consent form for vaccination, but the child has already been vaccinated from outside, the parent will be informed that their child will not be given a repeat vaccine.

School Song

GEMS Westminster School, Sharjah Song						
Lyrics written by Ms. Valerie Thon						
1 st Verse	Chorus	2 nd Verse				
Westminster School is the place for me, Where I'm the best that I can be. Learning each day the skills I need, For my future success.	Taking my place in society, A leader wise & fair. My talents flourish day-by-day, With all my courage & strength. (With all my courage & strength).	Westminster School is the place for me, Inspiring my dreams of who I'll be. Together our team from all parts of the world, In harmony, friendship our future unfolds.				

Sports Days

Except during COVID Protocols, there are separate annual student Sports Days for each Section (scheduled in the cooler months). All students are expected to participate/attend/support their House. Parents are invited.

Student Council & Student Leadership

- The development of student leadership skills is an important part of our 'hidden' curriculum.
- The Student Council has a representative from each class.
- The Head Girl & Head Boy of each Section lead the Student Council along with the Character Leader & Teacher House Leaders. They take the lead in duties, peer support, speeches at school events, organizing events, duties, etc.
- The Student Council meets reguarly to discuss student-related issues & supports SLT with school events (eg.

International Day, National Day, Talentastic committees, Y13 Graduation etc).

Suspension

- For severe or persistant disciplinary incidents (such as fighting), students may be given a suspension.
- Internal suspensions are completed in school, when the student stays in the Success Centre with the TL/Guidence Counsellor for the day.
- During suspension, a student is not prmitted to attend any classes or to participate in any extra-curricular activities.
- During the days of suspension, all school work & assessments (except external & Term exams) will be marked as zero.
- A student may make up work missed, and materials that he/she missed may be available to him/her, but no grade will be awarded for this work.

Teachers

All our teachers are qualified & experienced as per MOE/SPEA rules, & get approved by MOE/SPEA & MOL. Please note:

- Teachers have different personal strengths to share with their children, so the class teacher will change each year to allow children to benefit from a range of skills & talents.
- Children benefit from balanced classes (age, ability, boy/girl, Special/Regular Arabic, etc.), so school assigns
 teachers according to student needs. It is not possible for parents to choose their child's teacher before their
 child joins.
- While we aim to keep the same teachers through the academic year, however, as in any school, at times a teacher may face unavoidable/emergency health/personal issues requiring early resignation or extended leave. In this case school would make timely & appropriate arrangements for their replacement so that there is minimal disruption to learning.
- School provides adult supervision/cover work for absent teachers.
- You will be given your child's teachers' email addresses for communication. Teachers are expected to respond within 48 hours.
- If your child's teacher is unable to resolve an issue, you are welcome to contact the Parent Relations Executive (PRE) who is available to liaise between home & school.

Transfer Certificate (TC)

For admission into a UAE & many other countries schools, parents need to produce an attested TC from the previous school showing either the child's current Grade/Year (if mid-year transfer) or the Grade/Year that the child has been promoted to (if end-of-year).

Students who are leaving WSS must apply online for a Transfer Certificate (TC) to be able to join another school, to cease being liable for WSS school fees from the last day of attendance, & to withdraw their names from the school & SPEA systems. The TC application process is as follows:

- 1. Parent must apply & pay for the TC online through their Portal or at the cashier.
- 2. All school & bus fees must be cleared in full.
- 3. All school resources (such as Library books) must be returned (or paid for).
- 4. TCs will take at least two weeks to prepare (longer if the TC is applied for between June-September).
- 5. Once the TC is ready school will contact the parent to collect it.

Timings & Timetable (Subject to change) wef. 17/1/22

School Gate timings: 6am-4:30pm (On regular school days)

FS-Y1: 7:20am-1:15pm Y2-Y13: 7:20am-3pm

	WSS Daily Timetable and Timings 2021 – 2022 (wef. 17/1/22)						Updated 6/1/22					
WS	Whole School Reg - Education starts 7:30am	Session 1	Session 2	Session 3	Break time		Session 5	Lunch break	Session 6	Session 7	Session 8	Reg. & Dispersal
	7:30- 7:59am	8:00- 8.45am	8.45- 9:30am	9:30- 10:15am	10:15- 10:44am	10:45- 11:30am	11:30- 12:15pm	12:15- 12:44pm	12:45- 1:30pm	1:30- 2:15pm	2:15- 3:00pm	3:00- 3:15pm
Monday												
Tuesday												
Wednesday												
Thursday												

Transition

To help students move smoothly between Sections, we arrange Transition Day/session in Term 3, when students are introduced to some of the expectations & staff of their new Section. The Head of Inclusion gives a counselling session on managing change & is available for counseling in case of any concerns.

Transport (see also Drop-off & Pick-up Policy)

- If you need to temporarily change your child's home-time transport arrangement, please **email the Form/Class Tutor by latest 9am on the day.**
- To ensure your child's safety, we will not be able to arrange last minute phone calls, taxi requests, change of bus or 'going home with a friend' arrangements unless in writing.
- Students will only be allowed out of school without adult supervision, subject to advance written parent permission (please meet Reception or PRE for the Exit Pass).

BBT Bus Transport					
Morning	Afternoon				
The bus bay west of the school is designated for WSS Buses. The bus gates are not for staff or visitor entry.	If you require to pick-up any bus student from school (i.e. you do not require your child to go home on the bus that day) please inform Reception/teacher by latest 9am in the morning, so that we can inform the appropriate staff.				
If the buses arrive before 7:20am the students remain seated on the bus in their designated seat until 7.20am. At 7:20am students leave the bus and enter the school	When you arrive at school please report to Reception and get an Early Exit Pass for your child. A member of staff will then go and get your child from class for you. Please				
via their designated entry point. All Y3+ enter the school via their allocated doors, the same as Own Transport students; West Lobby for	be patient as this will take a few minutes, especially at busy times.				
Y3+ girls and East Lobby for Y3+ boys.					

.Iunior	Conductors/Nannies will escort Junior students to their classrooms.	FS bus children are collected by their drivers/nannies at 12pm and are escorted to their bus. Once they are seated in their correct seat and have their seat belts fastened, the bus will leave.
Primary	Y3-5 students are escorted to the bus by their class teacher. Y6+ students once released by their teacher & make their own way immediately to the bus.	At home time bus students must make their way immediately to their bus, scan their ID card & sit quietly in their place. Arriving late to the bus or refusing to cooperate with staff is unacceptable & will lead to disciplinary action (this may include not being allowed to board, Incident Reports, Warning Letters & suspension from using the bus. Any fighting will lead to automatic bus suspension). Once students are seated in their correct seat and have their seat belts fastened, the bus will leave. BBT CCE must inform the conductor if a parent has collected a child that would normally use school transport.

Trips

- Except during COVID protocols, Trips are a regular part of the curriculum.
- Written permission must be to obtained from a parent/guardian for any child to leave school during the day.
- Trip payment must be made as per deadline given. The trip payment deadline is usually one week prior to the trip (it will be mentioned in the trip letter). This is so trip costs can be processed through Accounts for proper auditing procedures. We are unable to accept late payments for trips (after the given deadline).
- To avoid your child missing any trip & feeling disappointed, kindly send in trip payments by the given deadline.
- Trips are supervised and accompanied by teachers at all times.
- If your child has a medical condition (such as diabetes or dangerous allergies requiring an EPI Pen), please consult the Clinic before sending your child on a trip.
- Trips must be approved by MOE/SPEA as per their policy.

Examples of Trip Locations

- Kidzania (Dubai Mall)
- Sharjah Calligraphy Museum: http://www.sharjahmuseums.ae/SMDWebsite/Museums/Calligraphy_Museum.aspx
- Sharjah historic Museum & National Park:
 http://www.sharjahtourism.ae/en/heritage/museums/sharjah-desert-park
- Science Museum: http://www.sharjahmuseums.ae/SMDWebsite/Museums/Sharjah Science Museum.aspx

Tuition (Private)

It is strictly prohibited by UAE Labour Law for our teachers on school Visa to give private tuition for money to their own students, or to work outside WSS. School arranges Intervention Classes where possible.

Uniform

We are training our students to become successful, professional 'business people', so enforce a smart uniform code to reinforce self-discipline, professionalism, equality, personal pride & a sense of belonging to a team. Wearing our full uniform & ID badge is compulsory. We request that parents support our uniform code.



- Full school uniform including ID Badge should be worn to school daily. Not wearing proper school uniform is a disciplinary issue.
- If due to some unavoidable reason your child is not in proper uniform, please write a Planner note/send an email to your child's Class/Form Teacher. Thank you.
- On PE days, the PE Uniform may be worn to school (with ID Badge).
- Birthday children may wear their dress-up clothes to school for that day.
- Full **school uniform should be worn for trips,** unless otherwise informed by the Teacher.
- Parents can purchase approved uniform from Threads. Threads Contact is Tel: 8008473237, www.threadsme.com).
- The school Bookstore keeps a stock of ties & scarves for convenient replacement.
- Replacement ID cards can be purchased from the BBT office

Please note our uniform policy (see also Threads (Iniform poster below):

Abaya: A plain navy blue or black Abaya may be worn if required for religious

or cultural reasons

• Art overall: It is recommended to bring an art overall for Art lessons.

Bags: Wheeled trolley bags are not allowed (in FS1-Y2 for this academic year, & from

September 2023 for all students). Please send a small, cubby-hole sized backpack for

Juniors.

• Belt: A uniform belt is available if required

• Blazer: Optional

• Headscarf/shehla: Students may wear the uniform version (pale blue), or plain white/black (absolutely no

decoration).

• Hair: Long hair (touching the shoulder & longer) should be tied back with uniform ties/headband

Junior Uniform: Junior students should come to school in full, smart uniform too (including plain (dark)

blue tights/socks & black shoes

• Makeup & nail varnish are not allowed. students wearing these would be asked to

report to the Clinic for their removal.

Mishaps: It is recommended to send a named set of spare clothes for FS children in case of a

washroom mishap. These clothes are returned home at the end of the year.

• Pants/Trousers: Uniform pants/Trousers may be worn by girls & boys

• PE Kit: Uniform PE kit should be worn to school on PE days only. For Break time matches, ASP&

sports activities, PE kit should be brought to school in a bag & changed into before the

activity.

• Scarf: Y3 girls wear a neck scarf (compulsory)

• Shirts: Y3- shirts should be tucked in. Girls may opt to keep their shirt untucked, if they wish.

• Skirts: Skirts must reach below the knee or lower. Secondary girls wearing a skirt above the

calf (mid-lower leg) should also wear plain dark (navy) blue leggings/tights.

• Shoes: Plain, black leather shoes.

Plain white trainers for PE.

Socks/tights: Plain dark blue socks, plain dark blue leggings or plain dark blue tights.

Plain white socks for PE.

• Tie: Boys wear a tie (compulsory)

Winter sweater: Dark blue, uniform winter sweater

• No Uniform: If due to some unavoidable reason a child is not in proper uniform, please write a note in

the Planner/send an email to your child's Form/Class Teacher.



Cost of a replacement WSS ID Card:

SL. NO	DESCRIPTION	CHARGES (AED)		
1	RFID Card Full set	25	3	
2	RFID Card only	15	COM STORY CONTROL OF C	
3	Lanyard	5	9	
4	ID Card Pouch	5		

Stepped Discipline Policy for Students in incorrect uniform;

- 1. If there is no parent note, a verbal warning would be given;
- 2. The bext step would be a written Planner note/email;
- 3. In case of repetitions, the student would receive an Incident Report;
- 4. Then Warning Letters with loss of Behaviour Points on the Report Card.

Maps to Threads' Shops





GEMS WESTMINSTER SCHOOL - SHARJAH












www.threadsme.com



800-THREADS(8473237)



Valuables in School

• Please do not send valuable items, such as expensive watches, jewellery, toys etc, to school with your child as they may get lost/broken.

threads

• School is not responsible/liable for the loss or damage of personal items or their recovery/replacement/repair.

Vision & Mission (GEMS)

Our mission/vision Mission To put a quality education within the reach of every learner Vision To be the most valued K-12 education company in the world

Wellbeing

WSS believes that Student & Staff Wellbeing is a priority. WSS has a wellbeing Framework, including curriculum,

Activity workbooks (some year groups), events and policy. It is everyone's responsibility (students, parents & staff) to promote Wellbeing at WSS.



As per SPEA (1/5/23), Wellbeing is:

Definition of Wellbeing

The World Health Organisation (WHO) defines wellbeing and mental health as "the state in which an individual realises his or her own abilities, can cope with typical stresses of life and is able to contribute to his or her community". For learners, wellbeing is a holistic term that encompasses many aspects of their life, including their physical, social, academic, and emotional state.

Dimensions of Wellbeing



The SPEA Wellbeing Improvement Framework aims to promote all dimensions of wellbeing which include:





Emotional Wellbeing

The ability to be resilient, be able to express and effectively manage one's emotions, generate emotions that tesd to good feelings and adopt a positive outlook on life. Schools can promote emotional wellbeing through counselling, teaching emotional skills, support networks, mentoring, safeguarding guidelines.



Physical Wellbeing

The ability to adopt healthy eating and good exercise habits. Physical wellbeing can be promoted through healthy lifestyle awareness, physical activities, sports teams, etc



Social Wellbeing

The ability to communicate and develop meaningful relationships with others through social events, after-school clubs and activities, etc



Academic Wellbeing

The ability to engage in a curriculum that supports success and the wellbeing of the learner and provides opportunities to increase resilience



Digital Wellbeing

The ability to experience a safe environment and be equipped with the tools to remain safe online and be supported through eSafety measures



Life Skills Acquisition

The ability to develop and sustain lifelong skills such as: teamwork, communication, problem solving, critical thinking, interpersonal, emotional intelligence, resilience, leadership, etc